Louisiana State Board of Embalmers & Funeral Directors

Financial Statements
June 30, 2024

Louisiana State Board of Embalmers and Funeral Directors Table of Contents

Independent Auditor's Report
Financial Statements
Statement of Net Position
Statement of Revenues, Expenses, and Changes in Net Position
Statement of Cash Flows
Notes to Financial Statements
Required Supplementary Information
Schedule of Employer's Proportionate Share of Net Pension Liability
Schedule of Employer's Pension Contributions
Schedule of Employer's Proportionate Share of Total Collective OPEB Liability
Notes to Required Supplementary Information
Other Supplementary Information
Schedule of Per Diem Paid to Board Members
Reports Required by Government Auditing Standards
Independent Auditor's Report on Internal Control over Financial Reporting and on Compliance and Other Matters Based on an Audit of Financial Statements Performed in Accordance with <i>Government Auditing Standards</i>
Summary of Auditor's Results and Schedule of Findings
Summary Schedule of Prior Year Findings
Supplementary Information as Required by the Louisiana Division of Administration
Annual Fiscal Report



1014 W. 21st Avenue Covington, LA 70433 985-327-7311

1170 Veterans Avenue, Ste. A Ponchatoula, LA 70454 985-467-0723

info@pinmarcpa.com www.pinmarcpa.com

Independent Auditor's Report

To the Board Members of Louisiana State Board of Embalmers and Funeral Directors Metairie, Louisiana

Opinions

We have audited the accompanying financial statements of the business-type activities of the Louisiana State Board of Embalmers and Funeral Directors, a component unit of the State of Louisiana, as of and for the year ended June 30, 2024, and the related notes to the financial statements, which collectively comprise the Louisiana State Board of Embalmers and Funeral Directors' basic financial statements as listed in the table of contents.

In our opinion, the financial statements referred to above present fairly, in all material respects, the respective financial position of the business-type activities of the Louisiana State Board of Embalmers and Funeral Directors as of June 30, 2024, and the respective changes in financial position and, where applicable, cash flows thereof for the year then ended in accordance with accounting principles generally accepted in the United States of America.

Basis for Opinions

We conducted our audit in accordance with auditing standards generally accepted in the United States of America and the standards applicable to financial audits contained in *Government Auditing Standards*, issued by the Comptroller General of the United States. Our responsibilities under those standards are further described in the Auditor's Responsibilities for the Audit of the Financial Statements section of our report. We are required to be independent of the Louisiana State Board of Embalmers and Funeral Directors, and to meet our other ethical responsibilities, in accordance with the relevant ethical requirements relating to our audit. We believe that the audit evidence we have obtained is sufficient and appropriate to provide a basis for our audit opinions.

Responsibilities of Management for the Financial Statements

Management is responsible for the preparation and fair presentation of the financial statements in accordance with accounting principles generally accepted in the United States of America, and for the design, implementation, and maintenance of internal control relevant to the preparation and fair presentation of financial statements that are free from material misstatement, whether due to fraud or error.

In preparing the financial statements, management is required to evaluate whether there are conditions or events, considered in the aggregate, that raise substantial doubt about the Board's ability to continue as a going concern for twelve months beyond the financial statement date, including any currently known information that may raise substantial doubt shortly thereafter.

Auditor's Responsibilities for the Audit of the Financial Statements

Our objectives are to obtain reasonable assurance about whether the financial statements as a whole are free from material misstatement, whether due to fraud or error, and to issue an auditor's report that includes our opinions. Reasonable assurance is a high level of assurance but is not absolute assurance and therefore is not a guarantee that an audit conducted in accordance with generally accepted auditing standards and *Government Auditing* Standards will always detect a material misstatement when it exists. The risk of not detecting a material misstatement resulting from fraud is higher than for one resulting from error, as fraud may involve collusion, forgery, intentional omissions, misrepresentations, or the override of internal control. Misstatements are considered material if there is a substantial likelihood that, individually or in the aggregate, they would influence the judgment made by a reasonable user based on the financial statements.

In performing an audit in accordance with generally accepted auditing standards and *Government Auditing Standards*, we:

- Exercise professional judgment and maintain professional skepticism throughout the audit.
- Identify and assess the risks of material misstatement of the financial statements, whether due to fraud or error, and design and perform audit procedures responsive to those risks. Such procedures include examining, on a test basis, evidence regarding the amounts and disclosures in the financial statements.
- Obtain an understanding of internal control relevant to the audit in order to design audit
 procedures that are appropriate in the circumstances, but not for the purpose of expressing an
 opinion on the effectiveness of the Board's internal control. Accordingly, no such opinion is
 expressed.
- Evaluate the appropriateness of accounting policies used and the reasonableness of significant accounting estimates made by management, as well as evaluate the overall presentation of the financial statements.
- Conclude whether, in our judgment, there are conditions or events, considered in the aggregate, that raise substantial doubt about the Board's ability to continue as a going concern for a reasonable period of time.

We are required to communicate with those charged with governance regarding, among other matters, the planned scope and timing of the audit, significant audit findings, and certain internal control-related matters that we identified during the audit.

Required Supplementary Information

Management has omitted the management's discussion and analysis information that accounting principles generally accepted in the United States of America require to be presented to supplement the basic financial statements. Such missing information, although not a part of the basic financial statements, is required by the Governmental Accounting Standards Board, who considers it be an essential part of financial reporting for placing the basic financial statements in an appropriate operational, economic, or historical context. Our opinion on the basic financial statements is not affected by this missing information.

Accounting principles generally accepted in the United States of America require that the schedule of employer's proportionate share of net pension liability; schedule of employer's pension contributions; and schedule of employer's proportionate share of total collective OPEB liability be presented to supplement the basic financial statements. Such information is the responsibility of management and, although not a part of the basic financial statements, is required by the Governmental Accounting Standards Board, who considers it to be an essential part of financial reporting for placing the basic financial statements in an appropriate operational, economic, or historical context. We have applied certain limited procedures to the required supplementary information in accordance with auditing standards generally accepted in the United States of America, which consisted of inquiries of management about the methods of preparing the information and comparing the information for consistency with management's responses to our inquiries, the basic financial statements, and other knowledge we obtained during our audit of the basic financial statements. We do not express an opinion or provide any assurance on the information because the limited procedures do not provide us with sufficient evidence to express an opinion or provide any assurance.

Supplementary Information

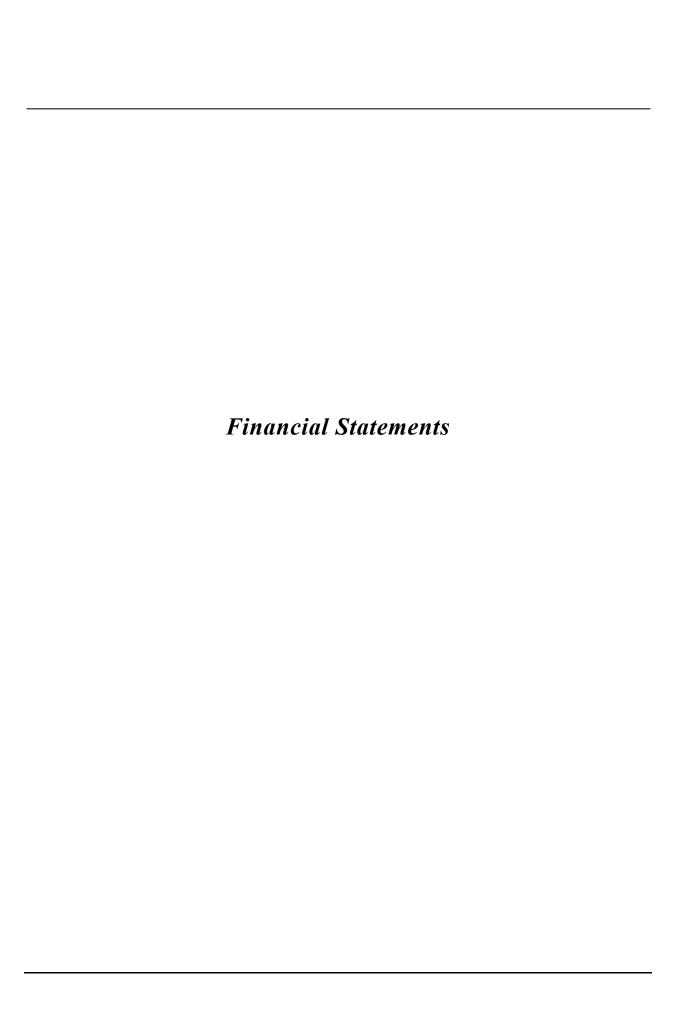
Our audit was conducted for the purpose of forming opinions on the financial statements that collectively comprise the Louisiana State Board of Embalmers and Funeral Directors' basic financial statements. The accompanying schedule of per diem paid to board members and the annual fiscal report, as required by the State of Louisiana, are presented for purposes of additional analysis and are not a required part of the financial statements. Such information is the responsibility of management and was derived from and relates directly to the underlying accounting and other records used to prepare the basic financial statements. The information has been subjected to the auditing procedures applied in the audit of the basic financial statements and certain additional procedures, including comparing and reconciling such information directly to the underlying accounting and other records used to prepare the basic financial statements or to the basic financial statements themselves, and other additional procedures in accordance with auditing standards generally accepted in the United States of America. In our opinion, the accompanying schedules are fairly stated, in all material respects, in relation to the basic financial statements as a whole.

Other Reporting Required by Government Auditing Standards

In accordance with *Government Auditing Standards*, we have also issued our report dated September 3, 2024, on our consideration of the Louisiana State Board of Embalmers and Funeral Directors' internal control over financial reporting and on our tests of its compliance with certain provisions of laws, regulations, contracts, and grant agreements and other matters. The purpose of that report is to describe the scope of our testing of internal control over financial reporting and compliance and the results of that testing, and not to provide an opinion on internal control over financial reporting or on compliance. That report is an integral part of an audit performed in accordance with *Government Auditing Standards* in considering the Louisiana State Board of Embalmers and Funeral Directors' internal control over financial reporting and compliance.

Covington, Louisiana September 3, 2024

timel : Martiney, 11c



Louisiana State Board of Embalmers and Funeral Directors Statement of Net Position June 30, 2024

ASSETS AND DEFERRED OUTFLOWS OF RESOURCES		
Current Assets		
Cash and cash equivalents	\$	156,173
Certificates of deposit		276,641
Accounts receivable		3,500
Prepaid expenses		6,000
		442,314
Noncurrent Assets		
Capital assets, net		11,173
Capital lease assets, net		153,239
		606,726
Deferred Outflows of Resources		
Deferred outflows related to OPEB plan		134,363
Deferred outflows related to pension plan		111,092
		245,455
	\$	852,181
LIADII ITIEC DECEDDED INCLOWS OF		
LIABILITIES, DEFERRED INFLOWS OF		
RESOURCES, AND NET POSITION		
Current Liabilities	¢.	40.202
Accounts payable and accrued expenses	\$	40,382
Capital lease liability - current		32,261
Other post-employment benefits obligation - current		15,225
Noncurrent Liabilities		87,868
Accrued compensated absences		22,284
Capital lease liability - noncurrent		121,040
Pension liability		587,022
Other post-employment benefits obligation		466,368
other post employment benefits obligation		1,196,714
		1,284,582
Deferred Inflows of Resources		1,201,202
Deferred inflows related to OPEB plan		119,132
Deferred inflows related to pension plan		1,792
		120,924
Net Position		,
Net investment in capital assets		11,111
Unrestricted		(564,436)
		(553,325)
	\$	852,181
		· · · · · · · · · · · · · · · · · · ·

Louisiana State Board of Embalmers and Funeral Directors Statement of Revenues, Expenses, and Changes in Net Position For the Year Ended June 30, 2024

Operating Revenues	\$	512 240
Licenses, permits, and fees	Ф	513,340
Operating Expenses		
Personnel services		371,964
Travel		19,767
Operating services		35,985
Supplies		23,065
Depreciation and amortization		33,049
Professional services		122,422
		606,252
Operating loss		(92,912)
Non-Operating Revenues		
Non-employer pension contributions		33,023
Interest income		6,414
		39,437
Change in net position		(53,475)
Net position, beginning of year		(499,850)
Net position, end of year	\$	(553,325)

Louisiana State Board of Embalmers and Funeral Directors Statement of Cash Flows For the Year Ended June 30, 2024

Cash Flows From Operating Activities	
Receipts from licenses, permits, and fees	\$ 509,840
Payments to employees for services	(351,329)
Payments to suppliers for goods and services	(186,045)
Net cash used in operating activities	(27,534)
	<u> </u>
Cash Flows From Capital and Related Financing Activities	
Non-employer pension contributions	33,023
Net cash provided by non-capital financing activities	33,023
Cash Flows From Capital and Related Financing Activities	
Payments for leasing of capital assets	(29,390)
Net cash used in capital and related financing activities	 (29,390)
Cash Flows From Investing Activities	
Maturity of certificate of deposit	1,904
Interest income	
	 6,414
Net cash provided by investing activities	 8,318
Change in cash and cash equivalents	(15,583)
Cash and cash equivalents, beginning of year	171,756
Cash and cash equivalents, end of year	\$ 156 173
Cash and cash equivalents, end of year	\$ 156,173
Cash and cash equivalents, end of year	\$ 156,173
Cash and cash equivalents, end of year Reconciliation of operating loss to net cash	\$ 156,173
	\$ 156,173
Reconciliation of operating loss to net cash	\$ 156,173 (92,912)
Reconciliation of operating loss to net cash used in operating activities:	
Reconciliation of operating loss to net cash used in operating activities: Operating loss	
Reconciliation of operating loss to net cash used in operating activities: Operating loss Adjustments to reconcile operating loss to net cash	
Reconciliation of operating loss to net cash used in operating activities: Operating loss Adjustments to reconcile operating loss to net cash used in operating activities:	(92,912)
Reconciliation of operating loss to net cash used in operating activities: Operating loss Adjustments to reconcile operating loss to net cash used in operating activities: Depreciation and amortization	(92,912) 33,049
Reconciliation of operating loss to net cash used in operating activities: Operating loss Adjustments to reconcile operating loss to net cash used in operating activities: Depreciation and amortization Decrease (increase) in:	(92,912)
Reconciliation of operating loss to net cash used in operating activities: Operating loss Adjustments to reconcile operating loss to net cash used in operating activities: Depreciation and amortization Decrease (increase) in: Receivables Deferred outflows related to OPEB plan	(92,912) 33,049 (3,500)
Reconciliation of operating loss to net cash used in operating activities: Operating loss Adjustments to reconcile operating loss to net cash used in operating activities: Depreciation and amortization Decrease (increase) in: Receivables Deferred outflows related to OPEB plan Deferred outflows related to pension plan	(92,912) 33,049 (3,500) (3,073)
Reconciliation of operating loss to net cash used in operating activities: Operating loss Adjustments to reconcile operating loss to net cash used in operating activities: Depreciation and amortization Decrease (increase) in: Receivables Deferred outflows related to OPEB plan Deferred outflows related to pension plan Increase (decrease) in:	(92,912) 33,049 (3,500) (3,073) 33,012
Reconciliation of operating loss to net cash used in operating activities: Operating loss Adjustments to reconcile operating loss to net cash used in operating activities: Depreciation and amortization Decrease (increase) in: Receivables Deferred outflows related to OPEB plan Deferred outflows related to pension plan Increase (decrease) in: Accounts payable and other accruals	(92,912) 33,049 (3,500) (3,073)
Reconciliation of operating loss to net cash used in operating activities: Operating loss Adjustments to reconcile operating loss to net cash used in operating activities: Depreciation and amortization Decrease (increase) in: Receivables Deferred outflows related to OPEB plan Deferred outflows related to pension plan Increase (decrease) in:	(92,912) 33,049 (3,500) (3,073) 33,012
Reconciliation of operating loss to net cash used in operating activities: Operating loss Adjustments to reconcile operating loss to net cash used in operating activities: Depreciation and amortization Decrease (increase) in: Receivables Deferred outflows related to OPEB plan Deferred outflows related to pension plan Increase (decrease) in: Accounts payable and other accruals Accrued salaries and related expenses Accrued compensated absences	(92,912) 33,049 (3,500) (3,073) 33,012 15,194
Reconciliation of operating loss to net cash used in operating activities: Operating loss Adjustments to reconcile operating loss to net cash used in operating activities: Depreciation and amortization Decrease (increase) in: Receivables Deferred outflows related to OPEB plan Deferred outflows related to pension plan Increase (decrease) in: Accounts payable and other accruals Accrued salaries and related expenses Accrued compensated absences Pension liability	(92,912) 33,049 (3,500) (3,073) 33,012 15,194 - 1,427 (29,853)
Reconciliation of operating loss to net cash used in operating activities: Operating loss Adjustments to reconcile operating loss to net cash used in operating activities: Depreciation and amortization Decrease (increase) in: Receivables Deferred outflows related to OPEB plan Deferred outflows related to pension plan Increase (decrease) in: Accounts payable and other accruals Accrued salaries and related expenses Accrued compensated absences Pension liability Other post-employment benefits obligation	(92,912) 33,049 (3,500) (3,073) 33,012 15,194 - 1,427 (29,853) 54,740
Reconciliation of operating loss to net cash used in operating activities: Operating loss Adjustments to reconcile operating loss to net cash used in operating activities: Depreciation and amortization Decrease (increase) in: Receivables Deferred outflows related to OPEB plan Deferred outflows related to pension plan Increase (decrease) in: Accounts payable and other accruals Accrued salaries and related expenses Accrued compensated absences Pension liability Other post-employment benefits obligation Deferred inflows related to OPEB plan	(92,912) 33,049 (3,500) (3,073) 33,012 15,194 - 1,427 (29,853) 54,740 (36,496)
Reconciliation of operating loss to net cash used in operating activities: Operating loss Adjustments to reconcile operating loss to net cash used in operating activities: Depreciation and amortization Decrease (increase) in: Receivables Deferred outflows related to OPEB plan Deferred outflows related to pension plan Increase (decrease) in: Accounts payable and other accruals Accrued salaries and related expenses Accrued compensated absences Pension liability Other post-employment benefits obligation	(92,912) 33,049 (3,500) (3,073) 33,012 15,194 - 1,427 (29,853) 54,740

1. History and Summary of Significant Accounting Policies

History and Nature of Operations

The Louisiana State Board of Embalmers and Funeral Directors (the "Board") is a component unit of the State of Louisiana created under the provisions of Louisiana Revised Statutes (R.S.) 37:831-861 within the Louisiana Department of Health and is domiciled in Metairie, Louisiana. The Board consists of nine members appointed by the governor. The Board shall include four licensed embalmers and four licensed funeral directors, all of whom shall have had experience in their respective professions for at least five years. The Board shall also include one member who shall be 60 years of age or older and who shall serve as a representative of the elderly consumers of Louisiana. The elderly member shall not be actively engaged in nor shall be retired from the occupation, profession, or industry of funeral directors or embalmers. The members may receive a per diem not to exceed \$100 per meeting or day spent on business of the Board, plus travel expenses. The Board is charged with the responsibility of licensing and regulating embalmers, funeral directors, and funeral homes within the state of Louisiana. Operations of the Board are funded through self-generated revenues.

Financial Reporting Entity

The Board is considered a component unit of the State of Louisiana because the state exercises oversight responsibility in that the governor appoints the board members and public service is rendered within the state's boundaries. The accompanying financial statements present information only as to the transactions of the Board as authorized by Louisiana statutes and administrative regulations.

Annually, the State of Louisiana issues a basic financial statement which includes the activity contained in the accompanying financial statement. The basic financial statement is issued by the Louisiana Division of Administration – Office of Statewide Reporting and Accounting Policy and audited by the Louisiana Legislative Auditor.

Basis of Accounting

For financial reporting purposes, the Board is considered a special-purpose government engaged only in business-type activities. All activities of the Board are accounted for within a single proprietary (enterprise) fund.

Proprietary funds are accounted for using the "economic resources" measurement focus and the accrual basis of accounting. Accordingly, all assets and liabilities (whether current or noncurrent) are included on the Statement of Net Position. The Statement of Revenues, Expenses and Changes in Net Position presents increases (revenues) and decreases (expenses) in total net position. Under the accrual basis of accounting, revenues are recognized in the period in which they are earned while expenses are recognized in the period in which the liability is incurred.

Operating revenues and expenses generally result from providing services and producing and delivering goods in connection with a proprietary fund's principal ongoing operations. The principal operating revenues are user charges and fees, while operating expenses consist of salaries, ordinary maintenance, assessments, indirect costs and depreciation. All revenues and expenses not meeting this definition are reported as non-operating revenues and expenses.

Net Position

The statement of net position reports net position as the difference between assets and deferred outflows of resources less liabilities and deferred inflows of resources. Net position is displayed in three components:

- Net Investment in Capital Assets Consists of capital assets including restricted capital assets net of
 accumulated depreciation and reduced by the outstanding balances of any bonds, mortgages, notes, or
 other borrowings that are attributable to the acquisition, construction, or improvement of those assets
- Restricted Consists of amounts with constraints placed on the use by (1) external groups such as creditors, grantors, contributors, or laws or regulations of other governments; or (2) law through constitutional provisions or enabling legislation
- Unrestricted All other amounts that do not meet the definition of "restricted" or "net investment in capital assets"

When both restricted and unrestricted resources are available for use, it is the Board's policy to use restricted resources first, then unrestricted as needed. The Board has no restricted resources at June 30, 2024.

Use of Estimates

The preparation of financial statements in conformity with accounting principles generally accepted in the United States of America requires management to make estimates and assumptions that affect the reported amounts of assets and liabilities and disclosure of contingent assets and liabilities at the date of the financial statements and the reported amounts of revenues and expenses during the reporting period. Actual results could differ from those estimates.

Budget Practices

The Board prepares its budget in accordance with the Louisiana Licensing Agency Budget Act, R.S. 39:1331-1342. The budget is prepared on a modified accrual basis of accounting. Although budget amounts lapse at year-end, the Board retains its unexpended net position to fund expenses of the succeeding year.

Cash and Cash Equivalents

For the purpose of the statement of net position and statement of cash flows, cash and cash equivalents include all demand accounts and money market funds of the Board with an original maturity of 90 days or less. Under state law, the Board may deposit funds within a fiscal agent bank organized under the laws of the state of Louisiana, the laws of any other state in the Union, or the laws of the United States. The carrying amounts of cash deposits and money market accounts are reported in the statement of financial position at cost which approximates fair value because of the short maturities of those instruments.

Certificates of Deposit

In accordance with R.S. 49:327(D), those funds determined by the Board to be in excess of immediate needs shall be available for investment. The Board's certificates of deposit are stated at fair value.

Receivables

Receivables consist of revenues earned at year end but have not been collected at year end. Management monitors the receivable balances and assesses the collectability at year end based upon the historical collections, knowledge of the individual or entity, and the age of the receivable balance. As a result of these reviews, balances deemed to be uncollectible are charged to the allowance for doubtful accounts. Management had no receivables at year-end; consequently, no allowance has been recorded.

Prepaid Expenses

Payments to vendors for supplies and services include costs applicable to the next accounting period and are recorded as prepaid items.

Capital Assets

Capital assets are recorded at cost at their date of acquisition or their estimated fair value at the date of donation. For movable property, the Board's capitalization policy includes all items with a unit cost of \$5,000 or more and an estimated useful life greater than one year. Depreciation is computed using the straight-line method over the estimated useful life of the assets, generally five years for automobiles and 10 years for furniture and equipment.

Capital Lease Assets and Liabilities

The Board follows GASB Statement No. 87, "Leases" requiring recognition of certain lease assets and liabilities for leases that previously were classified as operating leases and recognized as inflows of resources or outflows of resources based on the payment provisions of the contract. It establishes a single model for lease accounting based on the foundational principle that leases are financings of the right to use an underlying asset. Under this Statement, a lessee is required to recognize a lease liability and an intangible right-to-use lease asset, and a lessor is required to recognize a lease receivable and a deferred inflow of resources, thereby enhancing the relevance and consistency of information about governments' leasing activities.

Compensated Absences

Employees earn and accumulate annual and sick leave at various rates, depending on their years of service. Annual and sick leave that may be accumulated by each employee is unlimited. Upon termination, employees or their heirs are compensated for up to 300 hours of unused vacation leave at the employee's hourly rate of pay at the time of termination. Upon retirement, unused vacation leave in excess of 300 hours plus unused sick leave are used to compute retirement benefits. The cost of current leave privileges are recognized as a current-year expense. The cost of leave not requiring current resources is recorded as a long-term obligation.

Pension Plan

For purposes of measuring the net pension liability, deferred outflows of resources and deferred inflows of resources related to pensions, and pension expense, information about the fiduciary net position of the Louisiana State Employees' Retirement System ("LASERS") and additions to/deductions from the LASERS' fiduciary net position have been determined on the same basis as they are reported by LASERS. For this purpose, benefit payments (including refunds of employee contributions) are recognized when due and payable in accordance with the benefit terms. Investments are reported at fair value.

Other Postemployment Benefits

The Board provides certain continuing health care and life insurance benefits for its retired employees. The Board recognizes the expense of providing these retiree benefits in accordance with GASB Statement No. 75, Accounting and Financial Reporting for Postemployment Benefits Other Than Pensions.

Deferred Outflows of Resources

In addition to assets, the statement of net position reports a separate section for deferred outflows of resources. This balance represents a consumption of net position that applies to a future period(s) and is not recognized as an outflow of resources (expenses) until then. The Board has the following items that qualify for reporting in this category:

Pension plan – these deferred outflows result from pension contributions after the measurement date (deferred and recognized in the following fiscal year) and changes in assumptions, differences in projected and actual earnings on pension assets, and changes in proportion and differences between employer contributions and proportionate share of contributions (deferred and amortized over a closed five year period).

OPEB plan – these deferred outflows result from OPEB contributions after the measurement date (deferred and recognized in the following fiscal year).

Deferred Inflows of Resources

Deferred inflows of resources are acquisitions of net position by the Board that is applicable to a future reporting period and so will not be recognized as an inflow of resources until then. The Board has the following items that qualify for reporting in this category:

Pension plan – these deferred inflows result from differences between expected and actual experience and changes in proportion and differences between employer contributions and proportionate share of contributions (deferred and amortized over a closed five-year period).

OPEB plan – these deferred inflows result from changes in assumptions and changes in proportion and differences between employer contributions and proportionate share of contributions (deferred and amortized over a closed five-year period).

2. Deposits with Financial Institutions

For reporting purposes, deposits with financial institutions include savings, demand deposits, time deposits, and certificates of deposit. Under state law these deposits must be secured by federal deposit insurance or the pledge of securities owned by the fiscal agent bank. The market value of the pledged securities plus the federal deposit insurance must at all times equal the amount on deposit with the fiscal agent. These pledged securities are held in the name of the pledging fiscal agent bank in a holding custodial bank in the form of safekeeping receipts.

The Board's cash deposits at June 30, 2024 consisted of the following:

	 Cash	_	ertificates f Deposit	 Total
Deposits per statement of net position (reconciled bank balance)	\$ 156,173	\$	276,641	\$ 432,814
Deposits held by financial institution	\$ 178,651	\$	276,641	\$ 455,292
Category 3 bank balances:				
a. Uninsured and uncollateralized	\$ -	\$	-	\$ -
b. Uninsured and collateralized with securities held by the pledging institution	-		-	-
 c. Uninsured and collateralized with securities held by the pledging institution's trust department or agent, but not in the Board's name 	 <u>-</u>		<u>-</u>	<u>-</u>
Total category 3 bank balances	\$ 	\$		\$ -

Custodial Deposit Risk

In the case of deposits, this is the risk that in the event of a bank failure, the deposits may not be returned to the Board. As of June 30, 2024, none of the Board's bank balance was exposed to custodial credit risk.

3. Capital Assets

A summary of changes in capital assets is as follows:

	В	alance at				B	alance at
	0	6/30/23	A	Additions	 Deletions	0	6/30/24
Capital assets		_		_			
Furniture and equipment	\$	23,648	\$	-	\$ -	\$	23,648
Leased office building		85,438		161,304	(85,438)		161,304
		109,086		161,304	(85,438)		184,952
Less accumulated depreciation							
for furniture and equipment		(8,851)		(3,624)	-		(12,475)
Less accumulated amortization							
for leased assets		(64,078)		(29,425)	85,438		(8,065)
		(72,929)		(33,049)	85,438		(20,540)
Capital assets, net	\$	36,157	\$	128,255	\$ 	\$	164,412

The Board incurred depreciation and amortization expense of \$33,049 for the year ended June 30, 2024.

4. Capital Lease Assets and Liabilities

The Board follows GASB Statement No. 87, *Leases* requiring recognition of certain lease assets and liabilities for leases that previously were classified as operating leases and recognized as inflows of resources or outflows of resources based on the payment provisions of the contract.

The Board entered into a five-year office space and parking lease requiring monthly installments of \$2,755 beginning March 1, 2024 and ending March 31, 2029.

The following schedule summarizes the total lease assets and related accumulated amortization for office and equipment capital leases at June 30, 2024:

	Accumulated							Net
	Le	ase Asset	Am	ortization	Lease Asset			
Lease of office building	\$	161,304	\$	8,065	\$	153,239		

The following schedule summarizes the future principal and interest requirements for office and equipment capital leases at June 30, 2024:

Lease of office building	F	Principal		Interest		Total
2025	\$	31,672	\$	1,388	\$	33,060
2026		31,990		1,070		33,060
2027		32,311		905		33,216
2028		32,636		424		33,060
2029		24,692		103		24,795
	\$	153,301	\$	3,890	\$	157,191

5. Noncurrent Liabilities

The following is a summary of the long-term obligation transactions for the year ended June 30, 2024:

	alance at 6/30/23	A	Additions	,	ments and eductions	alance at 06/30/24	ne Within ne Year
Accrued compensated absences Capital lease liability	\$ 20,857 21,387	\$	14,770 161,304	\$	(13,343) (29,390)	\$ 22,284 153,301	\$ 32,261
1	\$ 42,244	\$	176,074	\$	(42,733)	\$ 175,585	\$ 32,261

^{*}Long-term liabilities for Pensions and Other Postemployment Benefits can be found at notes 5 and 6.

6. Pension Plan

The Board is a participating employer in a statewide, public employee retirement system, the Louisiana State Employees' Retirement System ("LASERS"). LASERS has a separate board of trustees and administers a cost-sharing, multiple-employer defined benefit pension plan, including classes of employees with different benefits and contribution rates ("subplans"). Article X, Section 29(F) of the Louisiana Constitution of 1974 assigns the authority to establish and amend benefit provisions of all subplans administered by LASERS to the State Legislature. LASERS issues a public report that includes financial statements and required supplementary information, and a copy of the report may be obtained at www.lasersonline.org.

Plan Descriptions/Benefits Provided

LASERS administers a plan to provide retirement allowances and other benefits as stated under the provisions of R.S. 11:401, as amended, for eligible state officers, employees and their beneficiaries. The age and years of creditable service required in order for a member to retire with full benefits are established by statute, and vary depending on the member's hire date, employer and job classification. Act 992 of the 2010 Louisiana Regular Legislative Session, changed the benefit structure for LASERS members hired on or after January 1, 2011, and created new subplans for regular members, hazardous duty members, and judges. Act 226 of the 2014 Louisiana Regular Legislative Session established new retirement eligibility for members of LASERS hired on or after July 1, 2015, excluding hazardous duty plan members.

Regular members under the new plan are eligible to retire at 62 after five years of creditable service and may also retire at any age, with a reduced benefit, after 20 years of creditable service. Additionally, members may choose to retire with 20 years of service at any age, with an actuarially reduced benefit. Average compensation will be based on the member's average annual earned compensation for the highest 60 consecutive months of employment. Members in the regular plan will receive a 2.5% accrual rate. A member leaving service before attaining minimum retirement age, but after completing certain minimum service requirements, becomes eligible for a benefit provided the member lives to the minimum service retirement age, and does not withdraw the accumulated contributions. The minimum service requirement for benefits varies depending upon the member's employer and service classification.

Generally, active members with ten or more years of credited service who become disables may receive a maximum disability retirement benefit equivalent to the regular retirement formula without reduction by reason of age. Hazardous duty personnel who become disabled in the line of duty will receive a disability benefit equal to 75% of final average compensation or 100% of final average compensation if the injury was the result of an intentional act of violence.

Certain eligible surviving dependents receive benefits based on the deceased member's compensation and their relationship to the deceased. The deceased regular member hired before January 1, 2011, who was in state service at the time of death, must have a minimum of five years of service credit, at least two of which were earned immediately prior to death, or who had a minimum of twenty years of service credit, regardless of when earned, in order for a benefit to be paid to a minor or handicapped child. Benefits are payable to an unmarried child until age 18, or age 23 if the child remains a full-time student. The minimum service credit requirement is ten years for a surviving spouse with no minor children, and benefits are to be paid for life to the spouse or qualified handicapped child.

The decreased regular member hired on or after January 1, 2011, must have a minimum of five years of service credit regardless of when earned in order for a benefit to be paid to a minor child. The minimum service credit requirements for a surviving spouse are 10 years, 2 years being earned immediately prior to death, and in active state service at the time of death, or a minimum of 20 years of service credit regardless of when earned. A deceased member's spouse must have been married for at least one year before death.

LASERS has established a Deferred Retirement Option Plan (DROP). When members enter DROP, their status changes from active member to retiree even though they continue to work and draw their salary for a period up to three years. The election is irrevocable once participation begins. During DROP participation, accumulated retirement benefits that would have been paid to each retiree are separately tracked. Upon leaving DROP, members must choose from a menu of investment options for the allocation of their DROP balances. Participants may diversify their investments by choosing from an approved list of mutual funds with different holdings, management styles, and risk factors.

Cost of Living Adjustments

As fully described in Title 11 of the Louisiana Revised Statutes, LASERS allows for the payment of permanent benefit increases, also known as cost-of-living adjustments (COLAs), that are funded through investment earnings when recommended by the Board of Trustees and approved by the State Legislature.

Contributions

Article X, Section 29(E)(2)(a) of the Louisiana Constitution of 1974 assigns the Legislature the authority to determine employee contributions. Employer contributions are actuarially determined using statutorily established methods on an annual basis and are constitutionally required to cover the employer's portion of the normal cost and provide for the amortization of the unfunded accrued liability. The employer contribution rate is established annually under R.S. 11:101-11:104 by the Public Retirement Systems' Actuarial Committee (PRSAC), taking into consideration the recommendation of the System's Actuary. Each plan pays a separate actuarially-determined employer contribution rate. Employer contributions to LASERS for the fiscal year ended June 30, 2024 were \$74,311, with active member contributions ranging from 7.5% to 8%, and employer contributions of 41.3%.

Contributions received by a pension plan from non-employer contributing entities that are not in a special funding situation are recorded as revenue by the respective pension plan. The Board recognizes revenue in an amount equal to their proportionate share of the total contributions to the pension plan from these non-employer contributing entities. During the year ended June 30, 2024, the Board recognized revenue as a result of support received from non-employer contributing entities of \$33,023 for its participation in LASERS.

Pension Liabilities, Pension Expense, and Deferred Outflows of Resources and Deferred Inflows of Resources Related to Pensions

At June 30, 2024, the Board reported a liability of \$587,022 for its proportionate share of the LASERS net pension liability. The net pension liability for LASERS was measured as of June 30, 2023, and the total pension liability used to calculate the net pension liability was determined by an actuarial valuation as of that date. The Board's proportion of the net pension liability was based on projections of the Board's long-term share of contributions to the pension plan relative to the projected contributions of all participating employers, actuarially determined.

As of June 30, 2023, the most recent measurement date, the Board's proportion and the change in proportion from the prior measurement date was 0.00877%, an increase of 0.00061%.

For the year ended June 30, 2024, the Board recognized a total pension expense of \$111,371. The Board reported deferred outflows of resources and deferred inflows of resources related to pensions from the following sources:

	Deferred Outflows of Resources		tflows of Inflow	
Difference between expected and actual experience	\$	12,707	\$	-
Difference between expected and actual return on plan investments		3,356		-
Difference between proportionate share of employer contributions and actual contributions		-		1,792
Changes in assumptions		-		-
Changes in proportion and differences between employer contributions and proportionate share of contributions		20,718		-
Employer contributions subsequent to the measurement date		74,311		
	\$	111,092	\$	1,792

Deferred outflows of resources related to pensions resulting from the Board's contributions subsequent to the measurement date will be recognized as a reduction of the LASERS net pension liability in the year ended June 30, 2024.

Other amounts reported as deferred outflows of resources and deferred inflows of resources related to pensions will be recognized in pension expense as follows:

Period Ended:	 Amount
6/30/2025	\$ 34,972
6/30/2026	(21,199)
6/30/2027	28,913
6/30/2028	(7,697)
	\$ 34,989

Actuarial Assumptions

The total pension liability for LASERS in the June 30, 2023 actuarial valuation was determined using the following actuarial assumptions, applied to all periods included in the measurements:

Valuation date: June 30, 2023

Actuarial Cost Method: Entry age normal

Estimated remaining

service life ("ERSL"): 2 years

Investment rate of return: 7.25% per annum

Inflation rate: 2.3% per annum

Salary increases, including

inflation and merit increases: 2.6% to 13.8%, including inflation

Cost of living adjustments: Not substantively automatic

Mortality rates

Non-disabled members: RP-2014 Blue Collar (males/females) and White Collar

(females) Healthy Annuitant Tables projected on a fully

generational basis by Mortality Improvement Scale MP-2018

Disabled members: Mortality rates based on the RP-2000 Disabled Retiree

Mortality Table, with no projection for mortality improvement

The long-term expected rate of return was determined using a building-block method in which bestestimate ranges of expected future real rates of return (expected returns, net of pension plan investment expenses and inflation) are developed for each major asset class. These ranges are combined to produce the long-term expected rate of return by weighting the expected future real rates of return by the target asset allocation percentage and by adding expected inflation and an adjustment for the effect of rebalancing/diversification.

The target allocation and best estimates of arithmetic/geometric real rates of return for each major asset class are summarized in the following table:

	Expected
	Portfolio Real
Asset Class	Rate of Return
Cash	0.80%
Domestic equity	4.45%
International equity	5.44%
Domestic fixed income	2.04%
International fixed income	5.33%
Alternative investments	8.19%
Total fund	5.75%

Discount Rate

The discount rate used to measure the total pension liability was 7.25%. The projection of cash flows used to determine the discount rate assumed that employee contributions will be made at the current contribution rate and that employer contributions from participating employers will be made at contractually required rates, actuarially determined. Based on those assumptions, the pension plan's fiduciary net position was projected to be available to make all projected future benefit payments of current active and inactive plan members. Therefore, the long-term expected rate of return on pension plan investments was applied to all periods of projected benefit payments to determine the total pension liability.

Sensitivity of the Proportionate Share of the Net Pension Liability to Changes in the Discount Rate The following presents the Board's proportionate share of the net pension liability using the current discount rate as well as what the Board's proportionate share of the net pension liability would be if it were calculated using a discount rate that is one percentage-point lower or one percentage-point higher than the current rate:

	Current					
	1.0% Decrease (6.25%)		Discount Rate (7.25%)		1.0% Increase (8.25%)	
Employer's proportionate share	Φ.	760.745	Φ.	505.022	Φ.	122 100
of the net pension liability	\$	768,745	\$	587,022	\$	433,189

Pension Plan Fiduciary Net Position

Detailed information about LASERS fiduciary net position is available in the separately issued financial reports referenced above.

Payables to the Pension Plan

At June 30, 2024, the Board reported \$0 for the outstanding amount of employer contributions to the pension plan required for the year ended June 30, 2024.

7. Post-Employment Health Care and Life Insurance Benefits

Plan Description

The Office of Group Benefits ("OGB") administers the State of Louisiana's post-retirement benefits plan – a defined benefit, multiple-employer other postemployment benefit plan ("OPEB"). OPEB provides medical, prescription drug, and life insurance benefits to retirees, disabled retirees, and their eligible beneficiaries through premium subsidies. Current employees, who participate in an OGB health plan, while active, are eligible for plan benefits if they are enrolled in the OGB health plan immediately before the date of retirement and retire under one of the state sponsored retirement systems (Louisiana State Employees' Retirement System, Teachers' Retirement System of Louisiana, Louisiana School Employees' Retirement System, or Louisiana State Police Retirement System,) or they retire from a participating employer that meets the qualifications in the Louisiana Administrative Code 32:3.303. Benefit provisions are established under R.S. 42:851 for health insurance benefits and R.S. 42:821 for life insurance benefits. The obligations of the plan members, employer(s), and other contributing entities to contribute to the plan are established or may be amended under the authority of R.S. 42:802.

There are no assets accumulated in a trust that meets the criteria of paragraph 4 of GASB Statement 75. Effective July 1, 2008, an OPEB trust fund was statutorily established; however, this plan is not administered as a trust and no plan assets have been accumulated as of June 30, 2024. The plan is funded on a "pay-as-you-go basis" under which the contributions to the plan are generally made at about the same time and in about the same amount as benefit payments become due.

Employer contributions are based on plan premiums and the employer contribution percentage. Premium amounts vary depending on the health plan selected and if the retired member has Medicare coverage. OGB offers retirees four self-insured healthcare plans and one fully insured plan. Retired employees who have Medicare Part A and Part B coverage also have access to four fully insured Medicare Advantage plans.

The employer contribution percentage is based on the date of participation in an OGB plan and employee years of service at retirement. Employees who begin participation or rejoin the plan before January 1, 2002, pay approximately 25% of the cost of coverage (except single retirees under age 65, who pay approximately 25% of the active employee cost). For those beginning participation or rejoining on or after January 1, 2002, the percentage of premiums contributed by the employer and retiree is based on the following schedule:

Service	Employer Percentage	Employee Percentage
Under 10 years	33%	67%
10-14 years	53% 60%	40%
15-19 years	80%	20%
20+ years	88%	12%

In addition to healthcare benefits, retirees may elect to receive life insurance benefits. Basic and supplemental life insurance is available for the individual retirees and spouses of retirees subject to maximum values. Employers pay approximately 50% of monthly premiums for individual retirees. The retiree is responsible for 100% of the premium for dependents. Effective January 1, 2018, the total monthly premium for retirees varies according to age group.

Total Collective OPEB Liability and Changes in Total Collective OPEB Liability

At June 30, 2024, the Board reported a liability of \$481,593 for its proportionate share of the total collective OPEB liability. The total collective OPEB liability was measured as of July 1, 2023, and was determined by an actuarial valuation as of that date. The Board's proportionate share of the total collective OPEB liability at June 30, 2023, totaled \$426,853.

The Board's proportionate share percentage is based on the employer's individual OPEB actuarial accrued liability in relation to the total OPEB actuarial accrued liability for all participating entities included in the State of Louisiana reporting entity. At June 30, 2024, the Board's proportion was 0.0067%, an increase of 0.0004% from the prior measurement date.

The total collective OPEB liability in the July 1, 2023 actuarial valuation was determined using the following actuarial methods, assumptions, and other inputs applied to all periods included in the measurement, unless otherwise specified:

- Actuarial cost method entry age normal, level percentage of pay
- Estimated remaining service lives 4.5 years
- Salary increase rate consistent with the State of Louisiana's pension plan
- Discount rate 4.13% based on June 30, 2023 Standard & Poor's 20-year municipal bond index rate.
- Mortality rates based on the RP-2014 Combined Healthy Mortality Table, or RP-2014 Disabled Retiree Mortality Table; both tables projected on a fully generational basis by Mortality Improvement Scale MP-2018.
- Healthcare cost trend rates 7.00% for pre-Medicare eligible employees grading down by 0.25% each year, beginning in 2023-2024, to an ultimate rate of 4.50% in 2033 and thereafter; 5.50% for post-Medicare eligible employees grading down by 0.10% each year, beginning in 2023-2024, to an ultimate rate of 4.50% in 2033 and thereafter; the initial trend was developed using the National Health Care Trend Survey; the ultimate trend was developed using a building block approach which considers the Consumer Price Index, gross domestic product, and technology growth.

Sensitivity of the Proportionate Share of the Total Collective OPEB Liability to Changes in the Discount Rate

The following presents the Board's proportionate share of the total collective OPEB liability using the current discount rate as well as what the Board's proportionate share of the total collective OPEB liability would be if it were calculated using a discount rate that is one percentage-point lower or one percentage-point higher than the current rate:

	Current					
	-	% Decrease (3.13%)		count Rate (4.13%)		% Increase (5.13%)
Proportionate share of total collective OPEB liability	\$	559,887	\$	481,593	\$	418,757

Sensitivity of the Proportionate Share of the Total Collective OPEB Liability to Changes in the Healthcare Cost Trend Rates

The following presents the Board's proportionate share of the total collective OPEB liability using the current healthcare cost trend rates as well as what the Board's proportionate share of the total collective OPEB liability would be if it were calculated using healthcare cost trend rates that are one percentage-point lower or one percentage-point higher than the current rates:

	1.0%	1.0% Decrease		Current Trend		6 Increase	
		(5.5%)		Rate (6.5%)		(7.5%)	
Proportionate share of total							
collective OPEB liability	\$	417,650	\$	481,593	\$	562,224	

OPEB Expense and Deferred Outflows of Resources and Deferred Inflows of Resources Related to OPER

For the year ended June 30, 2024, the Board recognized a total OPEB expense of \$30,396. The Board reported deferred outflows of resources and deferred inflows of resources related to OPEB from the following sources:

	Οι	Deferred atflows of esources	Ir	Deferred inflows of esources
Differences between expected and actual experience	\$	9,719	\$	-
Changes in assumptions		30,360		100,720
Net difference between projected and actual earnings on OPEB plan investments		-		-
Changes in proportion and differences between Employer contributions and proportionate share of contributions		79,059		18,412
Employer contributions subsequent to the measurement date		15,225		
	\$	134,363	\$	119,132

Deferred outflows of resources related to OPEB resulting from the Board's benefit payments subsequent to the measurement date will be recognized as a reduction of the total collective OPEB liability in the next fiscal year. Other amounts reported as deferred outflows of resources and deferred inflows of resources related to OPEB will be recognized in OPEB expense as follows:

Period Ended:	A	mount
6/30/2025	\$	4,876
6/30/2026		(6,771)
6/30/2027		(2,780)
6/30/2028		4,681
	\$	6

Payables to the OPEB Plan

At June 30, 2024, the Board reported accrued OPEB of \$0 for the outstanding amount of employer contributions to the OPEB plan required for the year ended June 30, 2024.

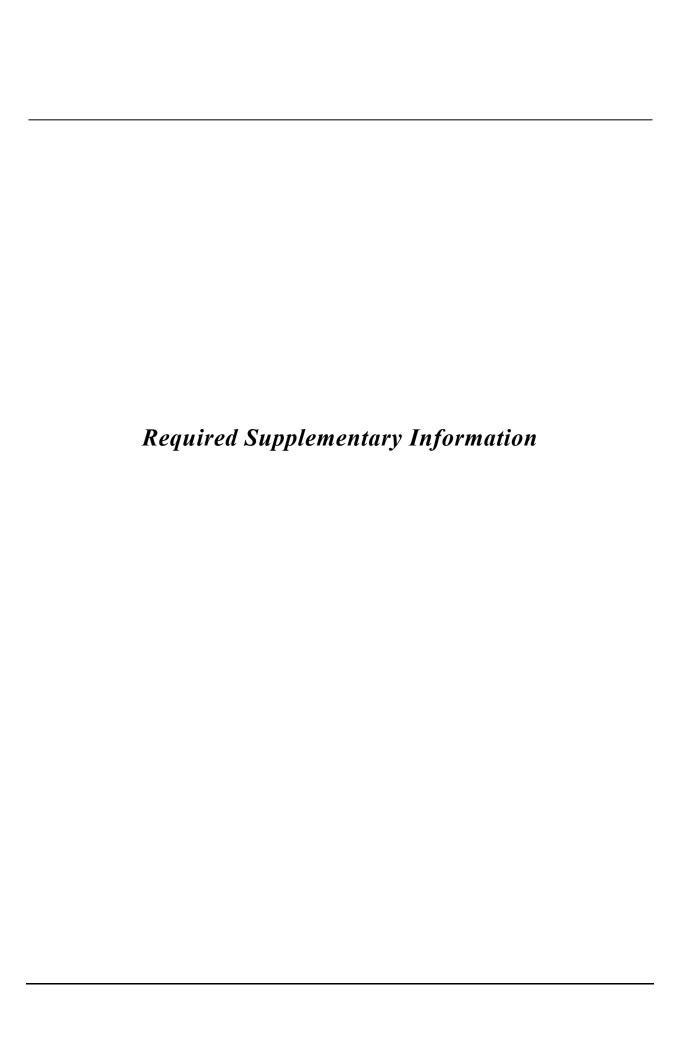
8. Risk Management

Losses arising from judgments, claims, and similar contingencies are paid through the state's self-insurance fund operated by the Office of Risk Management, the agency responsible for the state's risk management program, or by General Fund appropriation.

There is no pending litigation or claims against the Board at June 30, 2024, which if asserted, in the opinion of the Board's legal advisors, would have at least a reasonable probability of an unfavorable outcome or for which resolution would materially affect the financial statements.

9. Subsequent Event	9.	Subseq	uent	Events
---------------------	----	--------	------	---------------

The Board's management has evaluated subsequent events through September 3, 2024, which is the date the financial statements were available to be issued.



Louisiana State Board of Embalmers and Funeral Directors Schedule of Employer's Proportionate Share of Net Pension Liability For the Year Ended June 30, 2024

Fiscal Year*	Proportion of the Net Pension Liability	of the	rtionate Share Net Pension Liability	red Employee Payroll	Proportionate Share of the Net Pension Liability as a Percentage of its Covered Employee Payroll	Plan Fiduciary Net Position as a Percentage of the Total Pension Liability
2015	0.00741%	\$	463,590	\$ 136,038	341%	65.0%
2016	0.00726%		493,790	138,117	358%	62.7%
2017	0.01053%		826,874	217,166	381%	57.7%
2018	0.01169%		822,839	218,930	376%	62.5%
2019	0.01149%		783,610	218,545	359%	64.3%
2020	0.00774%		560,756	224,230	250%	62.9%
2021	0.00785%		649,578	159,948	406%	58.0%
2022	0.00801%		440,868	175,511	251%	72.8%
2023	0.00816%		616,875	172,167	358%	63.7%
2024	0.00877%		587,022	189,441	310%	68.4%

^{*}Amounts presented were determined as of the measurement date (previous fiscal year end).

This schedule is intended to show information for 10 years. Additional years will be displayed as they become available.

Louisiana State Board of Embalmers and Funeral Directors Schedule of Employer's Pension Contributions For the Year Ended June 30, 2024

Fiscal Year*	orily Required ntribution	Rela Statuto	ributions in ation to the orily Required ntribution	ntribution ency (Excess)	red Employee Payroll	Contributions as a Percentage of Covered Employee Payroll
2015	\$ 50,196	\$	50,196	\$ -	\$ 138,117	36.3%
2016	78,025		63,431	14,594	217,166	29.2%
2017	78,450		78,450	-	218,930	35.8%
2018	82,843		82,843	-	218,545	37.9%
2019	84,983		84,983	-	224,230	37.9%
2020	65,099		65,099	-	159,948	40.7%
2021	70,380		70,380	-	175,511	40.1%
2022	68,006		68,006	-	172,167	39.5%
2023	76,534		76,534	-	189,441	40.4%
2024	74,310		74,310	-	179,927	41.3%

^{*}Amounts presented were determined as of the end of the Board's fiscal year.

This schedule is intended to show information for 10 years. Additional years will be displayed as they become available.

Louisiana State Board of Embalmers and Funeral Directors Schedule of Employer's Proportionate Share of the Total Collective OPEB Liability For the Year Ended June 30, 2024

Fiscal Year*	The Board's Proportion of the Total Collective OPEB Liability	Propos of Colle	ne Board's rtionate Share The Total ective OPEB Liability	Cover	ne Board's red Employee Payroll	The Board's Proportionate Share of the Total Collective OPEB Liability as a Percentage of the Covered Employee Payroll
2017	0.0046%	\$	412,870	\$	209,073	197.48%
2018	0.0046%		395,478		218,930	180.64%
2019	0.0048%		408,134		224,230	182.02%
2020	0.0050%		387,763		159,948	242.43%
2021	0.0051%		423,605		163,909	258.44%
2022	0.0055%		501,706		168,729	297.34%
2023	0.0063%		426,853		111,116	384.15%
2024	0.0067%		481,593		181,471	265.38%

Amounts presented were determined as of the measurement date (previous fiscal year end).

This schedule is intended to show information for 10 years. Additional years will be displayed as they become available.

Louisiana State Board of Embalmers and Funeral Directors Notes to Required Supplementary Information

Pension Plan

Changes of assumptions for LASERS by year are as follows:

Fiscal Year	Discount Rate	Investment Rate of Return	Inflation Rate	Projected Salary Increase	Remaining Service Lives
2024	7.25%	7.25%	2.30%	3.0% to 12.8%	2 years
2023	7.25%	7.25%	2.30%	3.0% to 12.8%	2 years
2022	7.40%	7.40%	2.30%	3.0% to 12.8%	2 years
2021	7.55%	7.55%	2.30%	3.0% to 12.8%	2 years
2020	7.60%	7.60%	2.50%	3.2% to 13.0%	2 years
2019	7.65%	7.65%	2.75%	3.8% to 12.8%	3 years
2018	7.70%	7.70%	2.75%	3.8% to 12.8%	3 years
2017	7.75%	7.75%	3.00%	4.0% to 13.0%	3 years
2016	7.75%	7.75%	3.00%	4.0% to 13.0%	3 years
2015	7.75%	7.75%	3.00%	4.0% to 13.0%	3 years

Additional changes of benefit terms and assumptions include:

2015 – A 1.5% COLA, effective July 1, 2014, provided by Act 102 of the 2014 Louisiana Regular Legislative Session.

2017 – A 1.5% COLA, effective July 1, 2016, provided by Acts 93 and 512 of the 2016 Louisiana Regular Legislative Session.

2018 – Effective July 1, 2017, the LASERS board adopted a plan to gradually reduce the discount rate in 0.05% increments. Per Act 94 of 2016 the projected contribution requirements for the fiscal year ending June 30, 2019, include direct funding of administrative expenses, rather than a reduction in the assumed rate of return.

2020 – The LASERS termination, disability, and retirement assumptions and methods were updated based on experience study for the fiscal years July 1, 2013 through June 30, 2018

2021 – Termination, disability, and retirement assumptions were projected based on a five-year (2014-2018) experience study of LASERS' members for 2019 salary increases were projected based on a 2014-2018 experience study of the LASERS' members.

2022 – The present value of future retirement benefits is based on benefits currently being paid by LASERS and includes previously granted cost of living increases. The projected benefit payments do not include provisions for potential future increases not yet authorized by the Board of Trustees as they deemed not to be substantively automatic.

2023 – The expected long term real rates of return were increased from 5.81 to 5.91.

Louisiana State Board of Embalmers and Funeral Directors Notes to Required Supplementary Information

2024 – Act 184 of 2023 provides a new mechanism for funding future Cost of Living Adjustments (COLAs) via an account funding rate (AFC) paid directly by employers and changes the granting and eligibility criteria for COLAs funded by the new mechanism. The Act further provides that the Experience Account funding mechanism will end and the account will close in the fiscal year in which the OAB is paid off.

Other Post-Employment Benefits Plan

There are no assets accumulated in a trust that meets the requirements in paragraph 4 of GASB Statement 75 to pay related benefits and there are no benefit changes.

Changes in the discount rate by year are as follows:

Fiscal Year	Measurement Date	Discount Rate
2024	7/1/2023	4.13%
2023	7/1/2022	4.09%
2022	7/1/2021	2.18%
2021	7/1/2020	2.66%
2020	7/1/2019	2.79%
2019	7/1/2018	2.98%
2018	7/1/2017	3.13%
2017	7/1/2016	2.71%

Additional changes of assumptions for the other post-employment benefits plan ("OPEB") include:

2019 – (a) baseline per capita costs were updated to reflect 2018 claims and enrollment and retiree contributions were updated based on 2019 premiums. The impact of the High Cost Excise Tax was revisited, reflecting updated plan premiums; (b) Demographic assumptions were revised for the Louisiana State Police Retirement System, the Louisiana School Employees' Retirement System, and the Teachers' Retirement System of Louisiana to reflect recent experience studies. The mortality assumption for LASERS was updated from the RP-2014 Healthy Annuitant and Employee tables for males and females with generational projections using projection scale MP-2017 to the RP-2014 Healthy Annuitant and Employee tables for males and females using projection scale MP-2018; (c) the percentage of future retirees assumed to elect medical coverage was modified based on recent plan experience.

2020 – (a) baseline per capita costs were updated to reflect 2019 claims and enrollment and retiree contributions were updated based on 2020 premiums; (b) Life insurance contributions were updated to reflect 2020 premium schedules; (c) the impact of the High Cost Excise Tax was removed, and the High Cost Excise Tax was repealed in December 2019; (d) demographic assumptions were revised for LASERS to reflect the recent experience study.

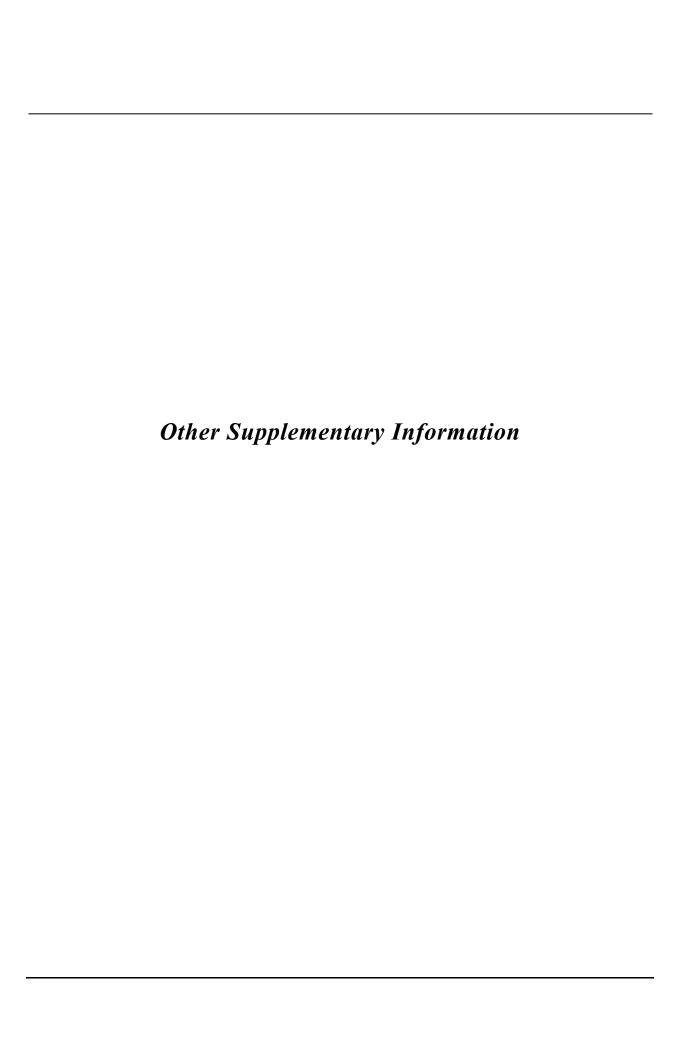
Louisiana State Board of Embalmers and Funeral Directors Notes to Required Supplementary Information

2021 – (a) baseline per capita costs (PCCs) were updated to reflect 2020 claims and enrollment for the prescription drug costs and retiree contributions were updated based on 2021 premiums. 2020 medical claims and enrollment experience were reviewed but not included in the projection of expected 2021 plan costs. Due to the COVID-19 pandemic, plan administrators do not believe this experience is reflective of what we can expect in future years; (b) the salary scale assumptions were revised for the LASERS and the Teachers' Retirement System of Louisiana; (c) medical participation rates, life participation rates, the age difference between future retirees and their spouses, Medicare eligibility rates, and medical plan election percentages have all been updated based on a review of OPEB experience from July 1, 2017 through June 30, 2020.

2022 – (a) the discount rate decreased from 2.66% to 2.18%; (b) baseline per capita costs were updated to reflect 2021 claims and enrollment; (c) medical plan election percentages were updated based on the coverage elections of recent retirees; (d) the healthcare cost trend rate assumption was revised based on updated National Health Care Trend survey information.

2023 – (a) the discount rate increased from 2.18% to 4.09%; (b) baseline per capita costs were updated to reflect 2022 claims and enrollment; (c) medical plan election percentages were updated based on the coverage elections of recent retirees; (d) the withdrawal assumption for LASERS wildlife participants and the mortality rate assumptions for LASERS Public Safety participants have been updated.

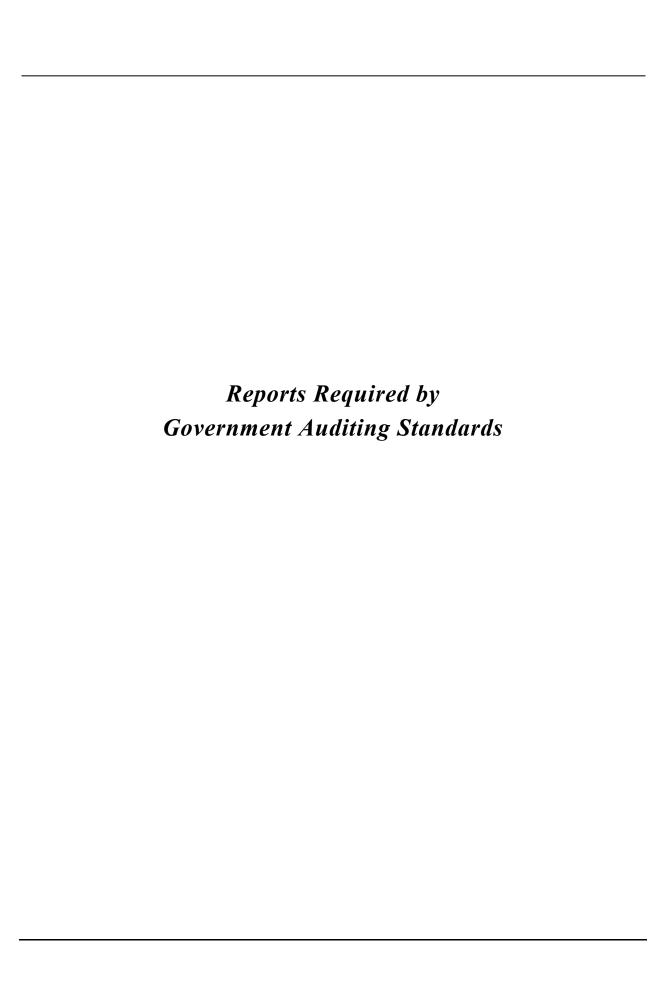
2024 – (a) the discount rate increased from 4.09% to 4.13%; (b) baseline per capita costs were updated to reflect 2023 claims and enrollment; (c) medical plan election percentages were updated based on the coverage elections of recent retirees: (d) The mortality, retirement, termination, disability, and salary increase rates for the TRSL, LSERS, and LSPRS groups were updated. Additionally, all TRSL assumptions that were based on the Regular plan assumptions only have been updated to vary by sub-plan as applicable (Regular, Higher Ed, and Lunch); (e) The healthcare coast trend was updated.



Louisiana State Board of Embalmers and Funeral Directors Schedule of Per Diem Paid to Board Members For the Year Ended June 30, 2024

Name	A	Amount	
Terry Luneau	\$	2,300	
Rodney McFarland, Sr.		1,600	
Willie Davis		900	
Stephen Boudreaux		900	
Louis Charbonnet		600	
Maurice Southall		600	
Juan Joseph		800	
Greg McKneely		600	
Shelton Dixon		700	
	\$	9,000	

The schedule of per diem paid to board members is presented in compliance with House Concurrent Resolution No. 54 of the 1979 Session of the Louisiana Legislature.





1014 W. 21st Avenue Covington, LA 70433 985-327-7311

1170 Veterans Avenue, Ste. A Ponchatoula, LA 70454 985-467-0723

info@pinmarcpa.com www.pinmarcpa.com

Independent Auditor's Report on Internal Control over Financial Reporting and on Compliance and Other Matters Based on an Audit of Financial Statements Performed in Accordance with *Government Auditing Standards*

To the Board Members of Louisiana State Board of Embalmers and Funeral Directors Metairie, Louisiana

We have audited, in accordance with the auditing standards generally accepted in the United States of America and the standards applicable to financial audits contained in *Government Auditing Standards* issued by the Comptroller General of the United States, the financial statements of the business-type activities of the Louisiana State Board of Embalmers and Funeral Directors, as of and for the year ended June 30, 2024, and the related notes to the financial statements, which collectively comprise the Louisiana State Board of Embalmers and Funeral Directors' basic financial statements, and have issued our report thereon dated September 3, 2024.

Report on Internal Control over Financial Reporting

In planning and performing our audit of the financial statements, we considered the Louisiana State Board of Embalmers and Funeral Directors' internal control over financial reporting (internal control) as a basis for designing audit procedures that are appropriate in the circumstances for the purpose of expressing our opinions on the financial statements, but not for the purpose of expressing an opinion on the effectiveness of the Louisiana State Board of Embalmers and Funeral Directors' internal control. Accordingly, we do not express an opinion on the effectiveness of the Louisiana State Board of Embalmers and Funeral Directors' internal control.

A deficiency in internal control exists when the design or operation of a control does not allow management or employees, in the normal course of performing their assigned functions, to prevent, or detect and correct, misstatements on a timely basis. A material weakness is a deficiency, or a combination of deficiencies, in internal control, such that there is a reasonable possibility that a material misstatement of the entity's financial statements will not be prevented, or detected and corrected on a timely basis. A significant deficiency is a deficiency, or a combination of deficiencies, in internal control that is less severe than a material weakness, yet important enough to merit attention by those charged with governance.

Our consideration of internal control was for the limited purpose described in the first paragraph of this section and was not designed to identify all deficiencies in internal control that might be material weaknesses or significant deficiencies and therefore, material weaknesses or significant deficiencies may exist that have not been identified. We did identify a certain deficiency in internal control, described in the accompanying schedule of findings as item **2024-1** that we consider to be a material weakness.

Report on Compliance and Other Matters

As part of obtaining reasonable assurance about whether the Louisiana State Board of Embalmers and Funeral Directors' financial statements are free from material misstatement, we performed tests of its compliance with certain provisions of laws, regulations, contracts, and grant agreements, noncompliance with which could have a direct and material effect on the determination of financial statement amounts. However, providing an opinion on compliance with those provisions was not an objective of our audit, and accordingly, we do not express such an opinion. The results of our tests disclosed no instances of noncompliance or other matters that are required to be reported under *Government Auditing Standards*.

The Board's Response to Findings

Timel : Martiney, 11c

Government Auditing Standards requires the auditor to perform limited procedures on the Louisiana State Board of Embalmers and Funeral Directors' response to the findings identified in our audit and described in the accompanying schedule of findings and questioned costs. The Louisiana State Board of Embalmers and Funeral Directors' response was not subjected to the other auditing procedures applied in the audit of the financial statements and, accordingly, we express no opinion on the response.

Purpose of This Report

The purpose of this report is solely to describe the scope of our testing of internal control and compliance and the results of that testing, and not to provide an opinion on the effectiveness of the entity's internal control or on compliance. This report is an integral part of an audit performed in accordance with *Government Auditing Standards* in considering the entity's internal control and compliance. Accordingly, this communication is not suitable for any other purpose. Under Louisiana Revised Statute 24:513, this communication is distributed by the Louisiana Legislative Auditor as a public document.

Covington, Louisiana September 3, 2024

Louisiana State Board of Embalmers and Funeral Directors Summary of Auditor's Results and Schedule of Findings For the Year Ended June 30, 2024

A.	Summary of Auditor's Results			
Fi	nancial Statements			
a.	Type of auditor's report issued:	Unmodified		
b.	Internal control over financial reporting:			
	Material weaknesses identified	yes		_no
	Significant deficiencies identified that are not considered to be material weaknesses	yes		_none noted
c.	Noncompliance material to financial statements noted	yes		_no
В.	Findings in Accordance with Governmen	nt Auditing Standar	rds	

2024 - 1**Material Weakness: Segregation of Duties**

Criteria

Accounting duties should be segregated to provide reasonable assurance that transactions are handled appropriately.

Condition

There is a lack of segregation of duties among the Board's personnel. The Executive Director has access to the general ledger, cash receipts, cash disbursements, and blank check stock and has the authority to sign checks. In addition, the Executive Director prepares and posts journal entries to the accounting records without the review or approval by someone other than the preparer when recorded.

Effect

Transactions could be applied incorrectly and assets can be misappropriated.

Cause

There are a limited number of personnel for certain functions.

Recommendation

This situation is common in organizations of similar size and elimination of this weakness may not be practical based on the staffing level of the Board. However, the accounting duties should be separated as much as possible, and alternative controls should be used to compensate for lack of separation. Individuals who have access to the accounting software should not have check signing authority and disbursements over a certain threshold should require two signatures.

Louisiana State Board of Embalmers and Funeral Directors Summary of Auditor's Results and Schedule of Findings For the Year Ended June 30, 2024

In addition, we recommend secondary review of all journal entries which supports a sound internal control environment. Journal entries posted to the accounting records should be reviewed and approved by someone other than the person proposing the journal entry. The review and approval should include a review of the supporting information used to develop the journal entry.

Management's Response and Corrective Action Plan

See Management's Response and Corrective Action Plan in the attached letter for the year ended June 30, 2024.



Louisiana State Board of Embalmers And Funeral Directors

Fax: 504.838.5112

www.lsbefd.state.la.us

Toll free: 888.508.9083

Suite 1232, The Executive Towers 3500 N. Causeway Blvd. 70002 Metairie, LA 70002 504.838.5109 September 3, 2024

Randy Martinez, CPA, MBA Pinell & Martinez, LLC 308 Tyler St., Suite 2 Covington, LA 70433

RE: Audit Finding – Material Weakness: Segregation of Duties

Dear Mr. Martinez.

This letter will serve as my response to the audit finding of material weakness with the segregation of duties.

First, I do agree with this finding.

Second, the board's two employees in the office do share the responsibilities regarding the finances that occur within the office. Both employees, together, sign all checks, handle the accounts payable and accounts receivable with one employee verifying the account and the other employee distributing payment or receiving payment. There are no cash transcactions accepted for obvious reasons. All financial transactions are recorded to the best of the employee's ability.

Also, the board is given a financial breakdown of the transactions for review.

Lastly, even though there have been no negative financial audit findings, it has been recommended each year upon completion of the final audit and the findings, that the board should consider a third party to assist with the verification of all financial transactions.

Sincerely,

Kim W. Michel

Executive Director

Louisiana State Board of Embalmers and Funeral Directors Summary Schedule of Prior Year Findings For the Year Ended June 30, 2024

A. Findings in Accordance with Government Auditing Standards

2023 – 1 Material Weakness: Segregation of Duties

Condition and Criteria

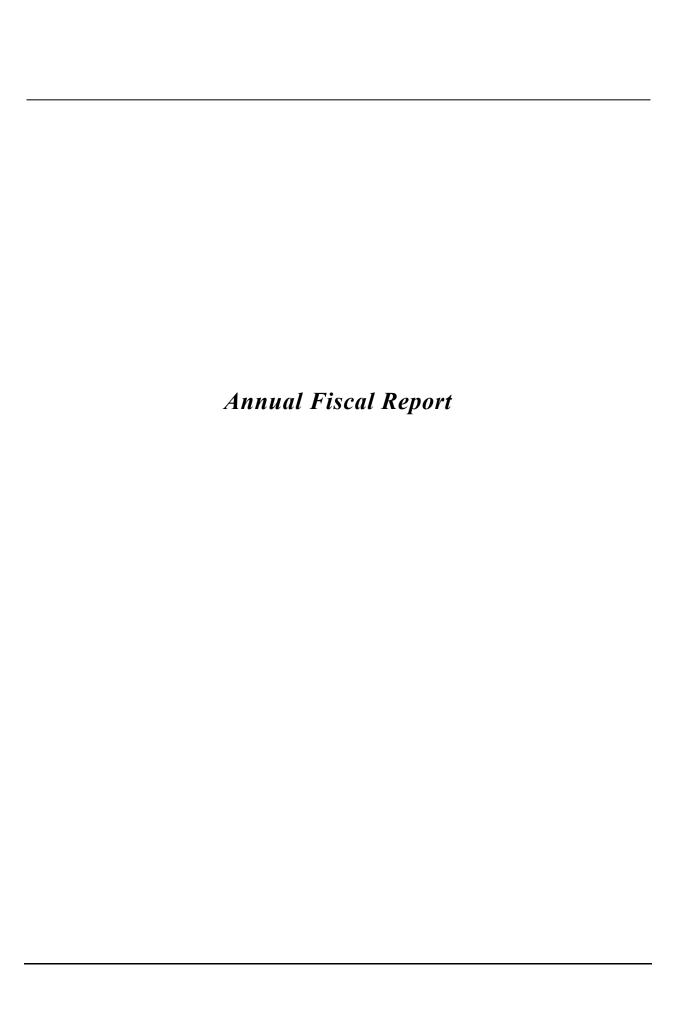
There is a lack of segregation of duties among the Board's personnel. The Executive Director has access to the general ledger, cash receipts, cash disbursements, and blank check stock and has the authority to sign checks. In addition, the Executive Director prepares and posts journal entries to the accounting records without the review or approval by someone other than the preparer when recorded.

Recommendation

This situation is common in organizations of similar size and elimination of this weakness may not be practical based on the staffing level of the Board. However, the accounting duties should be separated as much as possible, and alternative controls should be used to compensate for lack of separation. Individuals who have access to the accounting software should not have check signing authority and disbursements over a certain threshold should require two signatures.

Updated Management's Response

Management continues to utilize both Board employees to process and verify all financial transactions.



Louisiana State Board of Embalmers and Funeral Directors Annual Fiscal Report For the Year Ended June 30, 2024

The following annual fiscal report to the Office of the Governor, Division of Administration, Office of Statewide Reporting and Accounting Policy presents the financial position of the Louisiana State Board of Embalmers and Funeral Directors as of June 30, 2024, and the results of its operations (including cash flows) for the year then ended. The information is presented in the format requested by the Office of Statewide Reporting and Accounting Policy for consolidation into the Louisiana Comprehensive Annual Financial Report.

AGENCY: 7-15-23 - Louisiana State Board of Embalmers and Funeral Directors

PREPARED BY: -PHONE NUMBER: -EMAIL ADDRESS: -SUBMITTAL DATE: --

STATEMENT OF NET POSITION

STATI	EMENT OF NET POSITION
ASSETS	
CURRENT ASSETS:	
CASH AND CASH EQUIVALENTS	156,173.00
INVESTMENTS:	
OTHER INVESTMENTS	276,641.00
RESTRICTED INVESTMENTS - CURRENT	0.00
RECEIVABLES (NET):	
RECEIVABLES - EMPLOYER CONTRIBUTION	
RECEIVABLES - EMPLOYER CONTRIBUTION (GROSS)	0.00
RECEIVABLES - EMPLOYER CONTRIBUTION (ALLOWANCE FO UNCOLLECTIBLES)	R 0.00
RECEIVABLES - TUITION AND FEES	
RECEIVABLES - TUITION AND FEES (GROSS)	0.00
RECEIVABLES - TUITION AND FEES (ALLOWANCE FOR UNCOLLECTIBLES)	0.00
RECEIVABLES - OTHER	
RECEIVABLES - OTHER (GROSS)	3,500.00
RECEIVABLES - OTHER (ALLOWANCE FOR UNCOLLECTIBLES)	
PLEDGES RECEIVABLE (NET) - CURRENT	0.00
LEASES RECEIVABLE - CURRENT	0.00
P3 RECEIVABLE (NET) - CURRENT (Only relates to Transferor)	0.00
DERIVATIVE INSTRUMENTS	0.00
DUE FROM OTHER FUNDS	0.00
DUE FROM FEDERAL GOVERNMENT	0.00
INVENTORIES	0.00
PREPAYMENTS	6,000.00
NOTES RECEIVABLE - CURRENT	0.00
OTHER CURRENT ASSETS	0.00
TOTAL CURRENT ASSETS	\$442,314.00
NONCURRENT ASSETS:	
RESTRICTED ASSETS:	
RESTRICTED CASH - NONCURRENT	0.00
RESTRICTED INVESTMENTS - NONCURRENT	0.00
RESTRICTED RECEIVABLES	0.00
RESTRICTED NOTES RECEIVABLE	0.00
OTHER RESTRICTED ASSETS	0.00
INVESTMENTS - NONCURRENT	0.00
RECEIVABLES (NET) - NONCURRENT:	
NON-CURRENT RECEIVABLES - EMPLOYER CONTRIBUTIONS	0.00
NON-CURRENT RECEIVABLES - TUITION AND FEES	0.00
NON-CURRENT RECEIVABLES - OTHER	0.00
NOTES RECEIVABLE - NONCURRENT	0.00
PLEDGES RECEIVABLE - NONCURRENT	0.00
LEASES RECEIVABLE - NONCURRENT	0.00
P3 RECEIVABLE (NET) - NONCURRENT (Only relates to Transferor) CAPITAL ASSETS:	0.00
LAND	0.00
BUILDING & IMPROVEMENTS	
BUILDINGS AND IMPROVEMENTS (GROSS)	0.00
BUILDING & IMPROVEMENTS (ACCUMULATED DEPRECIATION MACHINERY & EQUIPMENT	N) 0.00
MACHINERY AND EQUIPMENT (GROSS)	23,648.00
	25,010.00

OTHER CHARGES

CAPITAL OUTLAY

AGENCY: 7-15-23 - Louisiana State Board of Embalmers and Funeral Directors	
PREPARED BY:	
PHONE NUMBER:	
EMAIL ADDRESS:	
SUBMITTAL DATE:	
MACHINERY & EQUIPMENT (ACCUMULATED DEPRECIATION)	(12,475.00)
INFRASTRUCTURE	
INFRASTRUCTURE (GROSS)	0.00
INFRASTRUCTURE (ACCUMULATED DEPRECIATION)	0.00
INTANGIBLE ASSETS	
INTANGIBLE ASSETS (GROSS)	0.00
INTANGIBLE ASSETS (ACCUMULATED AMORTIZATION) CONSTRUCTION IN PROGRESS	0.00
INTANGIBLE RIGHT-TO-USE ASSETS:	0.00
LEASED LAND	
LEASED LAND (GROSS)	0.00
LEASED LAND (ACCUMULATED AMORTIZATION)	0.00
LEASED BUILDING & OFFICE SPACE	
LEASED BUILDING & OFFICE SPACE (GROSS)	161,304.00
LEASED BUILDING & OFFICE SPACE (ACCUMULATED AMORTIZATION)	(8,065.00)
LEASED MACHINERY & EQUIPMENT	
LEASED MACHINERY & EQUIPMENT (GROSS)	0.00
LEASED MACHINERY & EQUIPMENT (ACCUMULATED AMORTIZATION)	0.00
SUBSCRIPTION-BASED INFORMATION TECHNOLOGY ARRANGEMENT (SBITA)	
SBITA (GROSS) SBITA (ACCUMULATED AMORTIZATION)	0.00
PUBLIC-PRIVATE AND PUBLIC-PUBLIC PARTNERSHIP ARRANGEMENT (P3)	0.00
P3 (GROSS) (Only relates to Operator)	0.00
P3 (ACCUMULATED AMORTIZATION) (Only relates to Operator)	0.00
OTHER NONCURRENT ASSETS	0.00
TOTAL NONCURRENT ASSETS	\$164,412.00
TOTAL ASSETS	\$606,726.00
DEFERRED OUTFLOWS OF RESOURCES	
ACCUMULATED DECREASE IN FAIR VALUE OF HEDGING DERIVATIVE	0.00
INSTRUMENTS PERENDER ANGUNTS ON PERENDENS	
DEFERRED AMOUNTS ON DEBT REFUNDING LEASE-RELATED	0.00
P3-RELATED (Only relates to Operator)	0.00
GRANTS PAID PRIOR TO MEETING TIME REQUIREMENTS	0.00
	0.00
· · · · · · · · · · · · · · · · · · ·	0.00
INTRA-ENTITY TRANSFER OF FUTURE REVENUES LOSSES FROM SALE-LEASEBACK TRANSACTIONS	0.00
INTRA-ENTITY TRANSFER OF FUTURE REVENUES	
INTRA-ENTITY TRANSFER OF FUTURE REVENUES LOSSES FROM SALE-LEASEBACK TRANSACTIONS	0.00
INTRA-ENTITY TRANSFER OF FUTURE REVENUES LOSSES FROM SALE-LEASEBACK TRANSACTIONS DIRECT LOAN ORIGINATION COSTS FOR MORTGAGE LOANS HELD FOR SALE	0.00 134,363.00
INTRA-ENTITY TRANSFER OF FUTURE REVENUES LOSSES FROM SALE-LEASEBACK TRANSACTIONS DIRECT LOAN ORIGINATION COSTS FOR MORTGAGE LOANS HELD FOR SALE ASSET RETIREMENT OBLIGATIONS	
INTRA-ENTITY TRANSFER OF FUTURE REVENUES LOSSES FROM SALE-LEASEBACK TRANSACTIONS DIRECT LOAN ORIGINATION COSTS FOR MORTGAGE LOANS HELD FOR SALE ASSET RETIREMENT OBLIGATIONS OPEB-RELATED	134,363.00 111,092.00
INTRA-ENTITY TRANSFER OF FUTURE REVENUES LOSSES FROM SALE-LEASEBACK TRANSACTIONS DIRECT LOAN ORIGINATION COSTS FOR MORTGAGE LOANS HELD FOR SALE ASSET RETIREMENT OBLIGATIONS OPEB-RELATED PENSION-RELATED	134,363.00 111,092.00
INTRA-ENTITY TRANSFER OF FUTURE REVENUES LOSSES FROM SALE-LEASEBACK TRANSACTIONS DIRECT LOAN ORIGINATION COSTS FOR MORTGAGE LOANS HELD FOR SALE ASSET RETIREMENT OBLIGATIONS OPEB-RELATED PENSION-RELATED TOTAL DEFERRED OUTFLOWS OF RESOURCES	134,363.00 111,092.00
INTRA-ENTITY TRANSFER OF FUTURE REVENUES LOSSES FROM SALE-LEASEBACK TRANSACTIONS DIRECT LOAN ORIGINATION COSTS FOR MORTGAGE LOANS HELD FOR SALE ASSET RETIREMENT OBLIGATIONS OPEB-RELATED PENSION-RELATED TOTAL DEFERRED OUTFLOWS OF RESOURCES LIABILITIES	134,363.00 111,092.00
INTRA-ENTITY TRANSFER OF FUTURE REVENUES LOSSES FROM SALE-LEASEBACK TRANSACTIONS DIRECT LOAN ORIGINATION COSTS FOR MORTGAGE LOANS HELD FOR SALE ASSET RETIREMENT OBLIGATIONS OPEB-RELATED PENSION-RELATED TOTAL DEFERRED OUTFLOWS OF RESOURCES LIABILITIES CURRENT LIABILITIES:	134,363.00 111,092.00
INTRA-ENTITY TRANSFER OF FUTURE REVENUES LOSSES FROM SALE-LEASEBACK TRANSACTIONS DIRECT LOAN ORIGINATION COSTS FOR MORTGAGE LOANS HELD FOR SALE ASSET RETIREMENT OBLIGATIONS OPEB-RELATED PENSION-RELATED TOTAL DEFERRED OUTFLOWS OF RESOURCES LIABILITIES CURRENT LIABILITIES: ACCOUNTS PAYABLE SALARIES, WAGES & RELATED BENEFITS TRAVEL & TRAINING	134,363.00 111,092.00 \$245,455.00 0.00 0.00
INTRA-ENTITY TRANSFER OF FUTURE REVENUES LOSSES FROM SALE-LEASEBACK TRANSACTIONS DIRECT LOAN ORIGINATION COSTS FOR MORTGAGE LOANS HELD FOR SALE ASSET RETIREMENT OBLIGATIONS OPEB-RELATED PENSION-RELATED TOTAL DEFERRED OUTFLOWS OF RESOURCES LIABILITIES CURRENT LIABILITIES: ACCOUNTS PAYABLE SALARIES, WAGES & RELATED BENEFITS TRAVEL & TRAINING OPERATING SERVICES	134,363.00 111,092.00 \$245,455.00 0.00 0.00 40,382.00
INTRA-ENTITY TRANSFER OF FUTURE REVENUES LOSSES FROM SALE-LEASEBACK TRANSACTIONS DIRECT LOAN ORIGINATION COSTS FOR MORTGAGE LOANS HELD FOR SALE ASSET RETIREMENT OBLIGATIONS OPEB-RELATED PENSION-RELATED TOTAL DEFERRED OUTFLOWS OF RESOURCES LIABILITIES CURRENT LIABILITIES: ACCOUNTS PAYABLE SALARIES, WAGES & RELATED BENEFITS TRAVEL & TRAINING OPERATING SERVICES PROFESSIONAL SERVICES	134,363.00 111,092.00 \$245,455.00 0.00 0.00 40,382.00 0.00
INTRA-ENTITY TRANSFER OF FUTURE REVENUES LOSSES FROM SALE-LEASEBACK TRANSACTIONS DIRECT LOAN ORIGINATION COSTS FOR MORTGAGE LOANS HELD FOR SALE ASSET RETIREMENT OBLIGATIONS OPEB-RELATED PENSION-RELATED TOTAL DEFERRED OUTFLOWS OF RESOURCES LIABILITIES CURRENT LIABILITIES: ACCOUNTS PAYABLE SALARIES, WAGES & RELATED BENEFITS TRAVEL & TRAINING OPERATING SERVICES	134,363.00 111,092.00 \$245,455.00 0.00 0.00 40,382.00

0.00

0.00

AGENCY: 7-15-23 - Louisiana State Board of Embalmers and Funeral Directors	
PREPARED BY:	
PHONE NUMBER:	
EMAIL ADDRESS:	
SUBMITTAL DATE:	
ACCRUED INTEREST	0.00
DERIVATIVE INSTRUMENTS	0.00
DUE TO OTHER FUNDS	0.00
DUE TO FEDERAL GOVERNMENT	0.00
UNEARNED REVENUES	0.00
AMOUNTS HELD IN CUSTODY FOR OTHERS	0.00
OTHER CURRENT LIABILITIES	0.00
CURRENT PORTION OF LONG-TERM LIABILITIES:	
CONTRACTS PAYABLE	0.00
COMPENSATED ABSENCES PAYABLE	0.00
LEASE LIABILITY	32,261.00
SBITA LIABILITY	0.00
P3 LIABILITY (Only relates to Operator)	0.00
NOTES PAYABLE	0.00
BONDS PAYABLE	0.00
POLLUTION REMEDIATION OBLIGATIONS	0.00
ESTIMATED LIABILITY FOR CLAIMS	0.00
OPEB LIABILITY	15,225.00
OTHER LONG-TERM LIABILITIES	0.00
TOTAL CURRENT LIABILITIES	\$87,868.00
NONCURDENT ROBTION OF LONG TERM LIABILITIES.	
NONCURRENT PORTION OF LONG-TERM LIABILITIES:	0.00
CONTRACTS PAYABLE	0.00
COMPENSATED ABSENCES PAYABLE LEASE LIABILITY	22,284.00
SBITA LIABILITY	121,040.00 0.00
	0.00
P3 LIABILITY (Only relates to Operator) NOTES PAYABLE	0.00
BONDS PAYABLE	0.00
POLLUTION REMEDIATION OBLIGATIONS	0.00
ESTIMATED LIABILITY FOR CLAIMS	0.00
OPEB LIABILITY	466,368.00
NET PENSION LIABILITY	587,022.00
OTHER LONG-TERM LIABILITIES	0.00
TOTAL NONCURRENT LIABILITIES	\$1,196,714.00
TOTAL LIABILITIES	\$1,284,582.00
	,
DEFERRED INFLOWS OF RESOURCES	
ACCUMULATED INCREASE IN FAIR VALUE OF HEDGING DERIVATIVE INSTRUMENTS	0.00
DEFERRED AMOUNTS ON DEBT REFUNDING	0.00
LEASE-RELATED	0.00
P3-RELATED (Only relates to Transferor)	0.00
GRANTS RECEIVED PRIOR TO MEETING TIME REQUIREMENTS	0.00
SALES/INTRA-ENTITY TRANSFER OF FUTURE REVENUES	0.00
GAINS FROM SALE-LEASEBACK TRANSACTIONS	0.00
SPLIT INTEREST AGREEMENTS	0.00
POINTS RECEIVED ON LOAN ORIGINATION	0.00
LOAN ORIGINATION FEES RECEIVED FOR MORTGAGE LOANS HELD FOR SALE	0.00
OPEB-RELATED	119,132.00
PENSION-RELATED	1,792.00
TOTAL DEFERRED INFLOWS OF RESOURCES	\$120,924.00

NET POSITION:

AGENCY: 7-15-23 - Louisiana State Board of Embalmers and Funeral Directors

PREPARED BY: -PHONE NUMBER: -EMAIL ADDRESS: -SUBMITTAL DATE: --

NET INVESTMENT IN CAPITAL ASSETS	11,111.00
RESTRICTED FOR:	
CAPITAL PROJECTS	0.00
UNEMPLOYMENT COMPENSATION	0.00
ENDOWMENTS - EXPENDABLE	0.00
ENDOWMENTS - NONEXPENDABLE	0.00
DEBT SERVICE	0.00
OTHER PURPOSES	0.00
UNRESTRICTED	\$(564,436.00)
TOTAL NET POSITION	\$(553,325.00)

AGENCY: 7-15-23 - Louisiana State Board of Embalmers and Funeral Directors

PREPARED BY: --PHONE NUMBER: --EMAIL ADDRESS: --SUBMITTAL DATE: --

ΓΙΟΝ

0.00

STATEMENT OF REVENUES, EXPENSE	ES, AND CHANGES IN NET PO
OPERATING REVENUES:	
SALES OF COMMODITIES & SERVICES	0.00
ASSESSMENTS	0.00
USE OF MONEY & PROPERTY	0.00
LICENSES, PERMITS & FEES	513,340.00
FEDERAL GRANTS & CONTRACTS	0.00
OTHER	0.00
TOTAL OPERATING REVENUES	\$513,340.00
OPERATING EXPENSES:	
COST OF SALES & SERVICES	0.00
ADMINISTRATIVE	573,204.00
DEPRECIATION	3,624.00
AMORTIZATION	29,425.00
UNEMPLOYMENT INSURANCE BENEFITS (only used for the Unemployment Trust F	Fund) 0.00
TOTAL OPERATING EXPENSES	\$606,253.00
OPERATING INCOME (LOSS)	\$(92,913.00)
NONOPERATING REVENUES(EXPENSES)	
NON-OPERATING INTERGOVERNMENTAL REVENUES	0.00
NON-OPERATING INTERGOVERNMENTAL EXPENSES	0.00
GAIN ON SALE OF CAPITAL ASSETS	0.00
LOSS ON SALE OF CAPITAL ASSETS	0.00
FEDERAL GRANTS	0.00
INTEREST EXPENSE	0.00
OTHER NON-OPERATING REVENUES	39,437.00
OTHER NON-OPERATING EXPENSES	0.00
FOTAL NONOPERATING REVENUES (EXPENSES)	\$39,437.00
INCOME (LOSS) BEFORE CONTRIBUTIONS AND TRANSFERS	\$(53,476.00)
CAPITAL CONTRIBUTIONS	0.00
TRANSFERS IN	0.00
TRANSFERS OUT	0.00
CHANGE IN NET POSITION	\$(53,476.00)
NET POSITION - BEGINNING	\$(499,849.00)
NET POSITION - RESTATEMENT	
NET POSITION - RESTATEMENT - ERROR CORRECTION	0.00

NET POSITION - RESTATEMENT - CHANGE IN ACCOUNTING PRINCIPLE

AGENCY: 7-15-23 - Louisiana State Board of Embalmers and Funeral Directors

PREPARED BY: -PHONE NUMBER: -EMAIL ADDRESS: -SUBMITTAL DATE: --

NET POSITION - RESTATEMENT - CHANGE IN REPORTING ENTITY

0.00

NET POSITION - ENDING

\$(553,325.00)

AGENCY: 7-15-23 - Louisiana State Board of Embalmers and Funeral Directors

PREPARED BY: -PHONE NUMBER: -EMAIL ADDRESS: -SUBMITTAL DATE: --

STATEMENT OF CASH FLOWS

STATEMENT OF CA	ASH FLOWS
CASH FLOWS FROM OPERATING ACTIVITIES:	
RECEIPTS FROM CUSTOMERS	509,840.00
RECEIPTS FROM INTERFUND SERVICES PROVIDED	0.00
RECEIPTS FROM INTERFUND REIMBURSEMENTS	0.00
RECEIPTS OF PRINCIPAL/INTEREST FROM LOAN PROGRAMS	0.00
OTHER OPERATING RECEIPTS	0.00
PAYMENTS TO SUPPLIERS & SERVICE PROVIDERS	(186,045.00)
PAYMENTS FOR LOANS MADE UNDER LOAN PROGRAMS	0.00
PAYMENTS TO EMPLOYEES FOR SERVICES	(351,329.00)
PAYMENTS FOR INTERFUND SERVICES USED	0.00
PAYMENTS FOR SCHOLARSHIPS AND FELLOWSHIPS	0.00
OTHER OPERATING PAYMENTS	0.00
NET CASH PROVIDED (USED) BY OPERATING ACTIVITIES	\$(27,534.00)
CASH FLOWS FROM NONCAPITAL FINANCING ACTIVITIES:	
PROCEEDS FROM THE ISSUANCE OF NON-CAPITAL DEBT	0.00
RECEIPTS FROM OPERATING GRANTS	0.00
RECEIPTS FOR PRINCIPAL AND INTEREST DEBT SERVICE	0.00
RECEIPTS FROM OTHER FUNDS	33,023.00
PAYMENTS FOR PRINCIPAL ON NON-CAPITAL DEBT	0.00
PAYMENTS FOR INTEREST ON NON-CAPITAL DEBT	0.00
PAYMENTS FOR GRANTS AND SUBSIDIES	0.00
PAYMENTS TO OTHER FUNDS	0.00
NET CASH PROVIDED (USED) BY NONCAPITAL FINANCING ACTIVITIES	\$33,023.00
CASH FLOWS FROM CAPITAL AND RELATED FINANCING ACTIVITIES:	
PROCEEDS FROM THE ISSUANCE OF CAPITAL DEBT	0.00
RECEIPTS FROM CAPITAL GRANTS	0.00
PROCEEDS FROM THE SALE OF CAPITAL ASSETS	0.00
RECEIPTS FROM LESSOR LEASES AND P3 ARRANGEMENTS	0.00
PAYMENTS TO ACQUIRE, CONSTRUCT & IMPROVE CAPITAL ASSETS	0.00
PAYMENTS FOR PRINCIPAL ON CAPITAL DEBT	0.00
PAYMENTS FOR INTEREST ON CAPITAL DEBT	0.00
PAYMENTS FOR INTANGIBLE RIGHT TO USE ASSETS	(29,390.00)
NET CASH PROVIDED (USED) BY CAPITAL AND RELATED FINANCING ACTIVITIES	\$(29,390.00)
CASH FLOWS FROM INVESTING ACTIVITIES:	
PURCHASES OF INVESTMENTS	0.00
PROCEEDS FROM THE SALE OF INVESTMENTS	1,904.00
INTEREST AND DIVIDENDS	6,414.00
NET CASH PROVIDED (USED) BY INVESTING ACTIVITIES	\$8,318.00

AGENCY: 7-15-23 - Louisiana State Board of Embalmers and Funeral Directors

PREPARED BY: -PHONE NUMBER: -EMAIL ADDRESS: -SUBMITTAL DATE: --

NET INCREASE/(DECREASE) IN CASH & CASH EQUIVALENTS	\$(15,583.00)	
CASH & CASH EQUIVALENTS AT BEGINNING OF YEAR	171,756.00	
RESTATEMENT OF BEGINNING CASH AND CASH EQUIVALENTS	0.00	

CASH & CASH EQUIVALENTS AT END OF YEAR

\$156,173.00

RECONCILIATION OF OPERATING INCOME (LOSS) TO NET CASH PROVIDED (USED) BY OPERATING ACTIVITIES:

OPERATING INCOME (LOSS)

\$(92,913.00)

\$(27,534.00)

ADJUSTMENTS TO RECONCILE OPERATING INCOME (LOSS) TO NET CASH PROVIDED (USED) BY OPERATING ACTIVITIES:

DEPRECIATION/AMORTIZATION	33,049.00
PROVISION FOR UNCOLLECTIBLE ACCOUNTS	0.00
NONEMPLOYER CONTRIBUTING ENTITY REVENUE	0.00
OTHER	0.00
(INCREASE)/DECREASE IN ACCOUNTS RECEIVABLE	(3,500.00)
(INCREASE)/DECREASE IN DUE FROM OTHER FUNDS	0.00
(INCREASE)/DECREASE IN PREPAYMENTS	0.00
(INCREASE)/DECREASE IN INVENTORIES	0.00
(INCREASE)/DECREASE IN OTHER ASSETS	0.00
(INCREASE)/DECREASE IN DEFERRED OUTFLOWS RELATED TO OPEB	(3,073.00)
(INCREASE)/DECREASE IN DEFERRED OUTFLOWS RELATED TO PENSIONS	33,012.00
(INCREASE)/DECREASE IN OTHER DEFERRED OUTFLOWS	0.00
INCREASE/(DECREASE) IN ACCOUNTS PAYABLE & ACCRUALS	15,195.00
INCREASE/(DECREASE) IN COMPENSATED ABSENCES	1,427.00
INCREASE/(DECREASE) IN DUE TO OTHER FUNDS	0.00
INCREASE/(DECREASE) IN UNEARNED REVENUES	0.00
INCREASE/(DECREASE) IN OPEB LIABILITY	54,740.00
INCREASE/(DECREASE) IN NET PENSION LIABILITY	(29,853.00)
INCREASE/(DECREASE) IN OTHER LIABILITIES	0.00
INCREASE/(DECREASE) IN DEFERRED INFLOWS RELATED TO OPEB	(36,496.00)
INCREASE/(DECREASE) IN DEFERRED INFLOWS RELATED TO PENSIONS	878.00
INCREASE/(DECREASE) IN OTHER DEFERRED INFLOWS	0.00

NET CASH PROVIDED (USED) BY OPERATING ACTIVITIES

AGENCY: 7-15-23 - Louisiana State Board of Embalmers and Funeral Directors

PREPARED BY: -PHONE NUMBER: -EMAIL ADDRESS: -SUBMITTAL DATE: --

STATEMENT OF CASH FLOWS NONCASH INVESTING, CAPITAL, AND FINANCING ACTIVITIES

Description	Amount
GAIN ON DISPOSAL OF CAPITAL ASSETS	0.00
LOSS ON DISPOSAL OF CAPITAL ASSETS	0.00
CONTRIBUTIONS OF CAPITAL ASSETS	0.00
INCREASE IN RIGHT-TO-USE LEASED ASSETS	0.00
GAIN ON EARLY TERMINATION OF LEASES	0.00
LOSS ON EARLY TERMINATION OF LEASES	0.00
INCREASE IN RIGHT-TO-USE SBITA ASSETS	0.00
GAIN ON EARLY TERMINATION OF SBITAS	0.00
LOSS ON EARLY TERMINATION OF SBITAS	0.00
INCREASE IN RIGHT-TO-USE P3 ASSETS	0.00
GAIN ON EARLY TERMINATION OF P3 ARRANGEMENTS	0.00
LOSS ON EARLY TERMINATION OF P3 ARRANGEMENTS	0.00
OTHER (specify below):	
	0.00

AGENCY: 7-15-23 - Louisiana State Board of Embalmers and Funeral Directors

PREPARED BY: -PHONE NUMBER: -EMAIL ADDRESS: -SUBMITTAL DATE: --

DEPOSITS WITH FINANCIAL INSTITUTIONS (BANK BALANCES)

		Total Deposits (Bank Balance)	Uninsured and Uncollateralized (Bank Balance)	Uninsured and Collateralized with Securities Held by the Pledging Institution (Bank Balance)	Uninsured and Collateralized with Securities Held by the Pledging Institution's Trust Dept.or Agent but not in the Agency's Name (Bank Balance)
Cash		178,651.00	0.00	0.00	0.00
Non-Negotiab Deposits	ole Certificates of	275,019.00	0.00	0.00	0.00
Money Marke	et Demand Accounts*	0.00	0.00	0.00	0.00
Total		\$453,670.00	\$0.00	\$0.00	\$0.00

Do NOT include any cash or CD's on deposit with the State Treasurer *DOES NOT Include Money Market Mutual Funds

AGENCY: 7-15-23 - Louisiana State Board of Embalmers and Funeral Directors

PREPARED BY: -PHONE NUMBER: -EMAIL ADDRESS: -SUBMITTAL DATE: --

INVESTMENTS

Type of Investment Value Fair Market Value Valuation Credit Interest Type of Investment Value Hierarchy Techniques Custodial Credit Risk Risk Rate Risk

Totals \$0.00

Investments should be listed according to their investment type, FMV hierarchy if applicable, and risk disclosures as applicable

Note: Investment types may be used multiple times depending on their FMV hierarchy and applicable risk disclosures.

See the cash & investment note section of the instructions for details on completing this note.

AGENCY: 7-15-23 - Louisiana State Board of Embalmers and Funeral Directors

PREPARED BY: -PHONE NUMBER: -EMAIL ADDRESS: -SUBMITTAL DATE: --

CHANGES IN VALUATION TECHNIQUES

Type of Investment Current Year Valuation Technique Prior Year Valuation Technique Reason For Change

GASB Statement No. 72 requires governments to use valuation techniques in assessing the fair value of investments. Per the standard, these valuation techniques should be applied consistently across accounting periods. However, when a government determines that another measurement is more representative of fair value, a change of valuation technique is permitted and disclosure is required.

AGENCY: 7-15-23 - Louisiana State Board of Embalmers and Funeral Directors

PREPARED BY: -PHONE NUMBER: -EMAIL ADDRESS: -SUBMITTAL DATE: --

DUES AND TRANSFERS

Account Type Amounts due from Other Funds	Intercompany (Fund)		Amount
		Total	\$0.00
Account Type Amounts due to Other Funds	Intercompany (Fund)		Amount
		Total	\$0.00
Account Type	T. D		
Transfers In	Intercompany (Fund)		Amount
		Total	\$0.00
Account Type			
Transfers Out	Intercompany (Fund)		Amount
		Total	\$0.00

AGENCY: 7-15-23 - Louisiana State Board of Embalmers and Funeral Directors
PREPARED BY:
PHONE NUMBER:
EMAIL ADDRESS:
SUBMITTAL DATE:

ASSET RETIREMENT OBLIGATION (ARO)

Describe the ARO and associated tangible capital assets, as well as the source of obligations:

What are the methods and assumptions used to measure the liabilities?

What are the estimated remaining useful life of the tangible capital assets?

How are any legally required funding and assurance provisions associated with AROs being met?

List the amount of asset restricted for payments of the liabilities: 0.00

AGENCY: 7-15-23 - Louisiana State Board of Embalmers and Funeral Directors

PREPARED BY: -PHONE NUMBER: -EMAIL ADDRESS: -SUBMITTAL DATE: --

SCHEDULE OF CAPITAL ASSETS AND RIGHT-TO-USE ASSETS

	Beginning Balance	Prior Period Adjustments	Restated Beginning Balance	Additions	Deletions	Ending Balance
Capital assets not depreciated:						
Land	0.00	0.00	\$0.00	0.00	0.00	\$0.00
Construction in progress	0.00	0.00	\$0.00	0.00	0.00	\$0.00
Total capital assets not depreciated	\$0.00	\$0.00	\$0.00	\$0.00	\$0.00	\$0.00
Other capital assets:						
Buildings	0.00	0.00	\$0.00	0.00	0.00	\$0.00
Accumulated depreciation	0.00	0.00	\$0.00	0.00	0.00	\$0.00
Total Buildings	\$0.00	\$0.00	\$0.00	\$0.00	\$0.00	\$0.00
Machinery & equipment	23,648.00	0.00	\$23,648.00	0.00	0.00	\$23,648.00
Accumulated depreciation	(8,851.00)	0.00	\$(8,851.00)	(3,624.00)	0.00	\$(12,475.00)
Total Machinery & Equipment	\$14,797.00	\$0.00	\$14,797.00	\$(3,624.00)	\$0.00	\$11,173.00
Infrastructure	0.00	0.00	\$0.00	0.00	0.00	\$0.00
Accumulated depreciation	0.00	0.00	\$0.00	0.00	0.00	\$0.00
Total Infrastructure	\$0.00	\$0.00	\$0.00	\$0.00	\$0.00	\$0.00
Intangibles	0.00	0.00	\$0.00	0.00	0.00	\$0.00
Accumulated Amortization	0.00	0.00	\$0.00	0.00	0.00	\$0.00
Total Intangibles	\$0.00	\$0.00	\$0.00	\$0.00	\$0.00	\$0.00
Total other capital assets, net	\$14,797.00	\$0.00	\$14,797.00	\$(3,624.00)	\$0.00	\$11,173.00
Intangible right-to-use assets:						
Leased land	0.00	0.00	\$0.00	0.00	0.00	\$0.00
Accumulated Amortization	0.00	0.00	\$0.00	0.00	0.00	\$0.00
Total Land	\$0.00	\$0.00	\$0.00	\$0.00	\$0.00	\$0.00
Leased buildings/office space	85,438.00	0.00	\$85,438.00	161,304.00	(85,438.00)	\$161,304.00
Accumulated Amortization	(64,078.00)	0.00	\$(64,078.00)	(29,425.00)	85,438.00	\$(8,065.00)
Total Buildings/Office Space	\$21,360.00	\$0.00	\$21,360.00	\$131,879.00	\$0.00	\$153,239.00
Leased machinery & equipment	0.00	0.00	\$0.00	0.00	0.00	\$0.00
Accumulated Amortization	0.00	0.00	\$0.00	0.00	0.00	\$0.00
Total Machinery & Equipment	\$0.00	\$0.00	\$0.00	\$0.00	\$0.00	\$0.00
SBITAs	0.00	0.00	\$0.00	0.00	0.00	\$0.00
Accumulated Amortization	0.00	0.00	\$0.00	0.00	0.00	\$0.00
Total SBITAs	\$0.00	\$0.00	\$0.00	\$0.00	\$0.00	\$0.00
P3s (operator only)	0.00	0.00	\$0.00	0.00	0.00	\$0.00
Accumulated Amortization	0.00	0.00	\$0.00	0.00	0.00	\$0.00
Total P3s	\$0.00	\$0.00	\$0.00	\$0.00	\$0.00	\$0.00
Total intangible right-to-use assets	\$21,360.00	\$0.00	\$21,360.00	\$131,879.00	\$0.00	\$153,239.00
Total Capital and Right-to-Use Assets, net	\$36,157.00	\$0.00	\$36,157.00	\$128,255.00	\$0.00	\$164,412.00

AGENCY: 7-15-23 - Louisiana State Board of Embalmers and Funeral Directors

PREPARED BY: -PHONE NUMBER: -EMAIL ADDRESS: -SUBMITTAL DATE: --

Depreciation Total: \$(3,624.00)

Amortization Total: \$(29,425.00)

AGENCY: 7-15-23 - Louisiana State Board of Embalmers and Funeral Directors

PREPARED BY: --PHONE NUMBER: --EMAIL ADDRESS: --SUBMITTAL DATE: --

IMPAIRMENT OF CAPITAL ASSETS

Does your agency have any Impairment of Capital Assets to report?

No

A. Movable Property and Equipment

Impairment Indicator No.	Movable Property Description	LPAA Property Tag No.	Estimated Restoration Cost	Original Cost (incl: Additions & Modifications)	Replacement Value	CFY Insurance Recovery
B. Building						
Impairment Indicator No.	Building Description	Building ID Number	Estimated Restoration Cost	Original Cost (incl: Additions & Modifications)	Replacement Value	CFY Insurance Recovery
C. Infrastructui	re					
Impairment Indicator No.	Description	Impairment Loss Value Prior to Insurance Recovery	Original Cost	Estimated Restoration Cost	Replacement Value	CFY Insurance Recovery

D. Idle Assets

LPAA Property Tag No. /Building ID Type of Asset **Carrying Value**

AGENCY: 7-15-23 - Louisiana State Board of Embalmers and Funeral Directors

PREPARED BY: -PHONE NUMBER: -EMAIL ADDRESS: -SUBMITTAL DATE: --

PENSIONS

System:	Employer Contributions to the Pension Plan between the Measurement Date and the Employer's Fiscal Year-end	Covered Payroll during the Entity's Current Fiscal Year	Calendar Year Entities Only! *Employer Contributions to the Pension Plan between January and June of the next reporting calendar year
LASERS	74,310.00	179,927.00	0.00
TRSL	0.00	0.00	0.00
LSERS	0.00	0.00	0.00
DARS	0.00	0.00	0.00
LCCRRF	0.00	0.00	0.00
ROVERS	0.00	0.00	0.00

Note: Calendar year entities (Barbers Examiners Board; Louisiana Cemetery Board, and Louisiana State Board of Medical Examiners) should report employer's contributions for the calendar year as follows:

Column 1 - record the amount from July - December of the current calendar year being reported.

^{*}Column 3 - record the amount of contributions from January - June of the calendar year following the current year being reported. OSRAP is capturing this info early, which will be used in preparing next year's pension spreadsheet.

AGENCY: 7-15-23 - Louisiana State Board of Embalmers and Funeral Directors

PREPARED BY: -PHONE NUMBER: -EMAIL ADDRESS: -SUBMITTAL DATE: --

Other Postemployment Benefits (OPEB)

If your agency has active or retired employees who are members of the Office of Group Benefits (OGB) Health Plan, please provide the following information: (Note: OGB has a 6/30/2023 measurement date for their OPEB valuation.)

Benefit payments made subsequent to the measurement date of the **OGB** Actuarial Valuation Report until the employer's fiscal year end. (Benefit payments are defined as the employer payments for retirees' health and life insurance premiums). For agencies with a 6/30 year-end this covers the current fiscal year being reported. For calendar year end agencies, it covers the period 7/1 to 12/31 for the current year being reported.

15,225.00

Covered Employee Payroll for the PRIOR fiscal year (not including related benefits)

181,471.00

For calendar year-end agencies only: Benefit payments or employer payments for retirees' health and life insurance premiums made for the next year's valuation reporting period (7/1/2023 - 6/30/2024). This information will be provided to the actuary for the valuation report early next year.

0.00

For agencies that have employees that participate in the LSU Health Plan, provide the following information: (Note: The LSU Health Plan has a measurement date of 6/30/2024 for their OPEB valuation report.)

Covered Employee Payroll for the CURRENT fiscal year (not including related benefits)

0.00

AGENCY: 7-15-23 - Louisiana State Board of Embalmers and Funeral Directors

PREPARED BY: --PHONE NUMBER: --EMAIL ADDRESS: --SUBMITTAL DATE: --

LESSEE LEASE DISCLOSURES

For guidance on lease reporting, see "GASB 87/94/96 Guidance" which is available in the AFR portal.

1a. Does your agency have any long-term contracts that meet the criteria for lease reporting under GASB 87 with a lease contract/component value exceeding the materiality threshold? [See OSRAP memo 22-14 for guidance on applying the \$100,000 materiality threshold].

Yes

Current fiscal

lb. Is your agency using LeaseController provided by Deloitte/OSRAP for its long-term lease calculations and reporting?

No

No

No

No

1c. Provide the following information on your agency's long-term lessee leases reported under GASB 87 that exceed the materiality threshold. For agency's using LeaseController, all leases identified as "material to ACFR" or "material to stand-alone only" should be included below. Do not include intra-entity leases, which are leases between your agency and another primary government agency.

Lease Controller ID # (if applicable)	Asset type (e.g. Land, building, office space, equipment)	Brief description of asset (only needed if the leases are not in Lease Controller)	Lease asset value, net of accumulated amortization, at year-end	Total lease liability at year-end	Current fiscal year actual base lease payments (principal and interest)	year actual payments (expenses) that were not included in the initial measurement of the lease liability [e.g. variable payments, residual value guarantee payments, and termination penalties]	Brief description of current year payments (expenses) that were not included in the initial measurement of the lease liability (e.g., portion of building lease payments based on CPI)
,	D :::: /0.00	,	·	·	,	• •	,
0	Buildings/Office Space		153,239.00	153,301.00	8,265.00	0.00	
Total			\$153,239.00	\$153,301.00	\$8,265.00	\$0.00	

- 2a. Do any of the long-term leases reported above contain a residual value guarantee that is not included in the measurement of the liability?
- 2b. Provide the LeaseController ID# (if applicable), the amount, and a description of the terms and conditions of the residual value guarantees.
- 3a. Do any of the long-term leases reported above result from a sale-leaseback where your agency is the seller-lessee?
- No 3b. Provide the LeaseController ID# (if applicable), a description of the terms and conditions of the sale-leaseback, a description of the asset, and the sale amount.
- 4a. Do any of the long-term leases reported involve lease-leaseback transactions where your agency leases an asset from the lessor (first party) then leases the asset or a portion of the asset back to the lessor (first party)?
- 4b. Provide the LeaseController ID (if applicable), a description of the terms and conditions of the lease-leaseback, a description of the asset, the original lease amount, and the amount of the lease back.
- 5a. Have any of the leased assets reported above been impaired during the current fiscal year?
- 5b. Provide the LeaseController ID (if applicable) and a brief description of the impairment, the loss recognized on the leased asset during the period, and any change in the related lease liability as a result of the impairment.
- 6a. Has your agency entered into any long-term lease contracts prior to June 30 that are over \$100,000, but are excluded from above because the lease has not No commenced as of year-end?
- 6b. Provide a description of the lease contract and the total amount of commitments (total fixed, fixed in-substance, and probable payments).

AGENCY: 7-15-23 - Louisiana State Board of Embalmers and Funeral Directors

PREPARED BY: -PHONE NUMBER: -EMAIL ADDRESS: -SUBMITTAL DATE: --

LEASE LIABILITY

Fiscal Year Ending:	Principal	Interest	Total
2025	31,672.00	1,388.00	\$33,060.00
2026	31,990.00	1,070.00	\$33,060.00
2027	32,311.00	905.00	\$33,216.00
2028	32,636.00	424.00	\$33,060.00
2029	24,692.00	103.00	\$24,795.00
2030 - 2034	0.00	0.00	\$0.00
2035 - 2039	0.00	0.00	\$0.00
2040 - 2044	0.00	0.00	\$0.00
2045 - 2049	0.00	0.00	\$0.00
2050 - 2054	0.00	0.00	\$0.00
2055 - 2059	0.00	0.00	\$0.00
2060 - 2064	0.00	0.00	\$0.00
Remaining years	0.00	0.00	\$0.00
Total	\$153,301.00	\$3,890.00	\$157,191.00

AGENCY: 7-15-23 - Louisiana State Board of Embalmers and Funeral Directors

PREPARED BY: -PHONE NUMBER: -EMAIL ADDRESS: -SUBMITTAL DATE: --

LESSOR LEASE DISCLOSURES

For guidance on lease reporting, see "GASB 87/94/96 Guidance" which is available in the AFR portal.

1a. Does your agency have any long-term contracts that meet the criteria for lessor reporting under GASB 87 with a lease contract/component value exceeding the materiality threshold? [See OSRAP memo 22-14 for guidance on applying the \$100,000 materiality threshold].

No

AGENCY: 7-15-23 - Louisiana State Board of Embalmers and Funeral Directors

PREPARED BY: -PHONE NUMBER: -EMAIL ADDRESS: -SUBMITTAL DATE: --

SBITA DISCLOSURES

For guidance on SBITA reporting, see "GASB 87/94/96 Guidance" which is available in the AFR portal.

1a. Does your agency have any long-term contracts that meet the criteria for SBITA reporting under GASB 96 with a SBITA contract/component value exceeding the materiality threshold? [See OSRAP Memo 23-07 for guidance on applying the \$100,000 materiality threshold].

No

AGENCY: 7-15-23 - Louisiana State Board of Embalmers and Funeral Directors

PREPARED BY: -PHONE NUMBER: -EMAIL ADDRESS: -SUBMITTAL DATE: --

SBITA LIABILITY

Fiscal Year Ending:	Principal	Interest	Total
2025	0.00	0.00	\$0.00
2026	0.00	0.00	\$0.00
2027	0.00	0.00	\$0.00
2028	0.00	0.00	\$0.00
2029	0.00	0.00	\$0.00
2030 - 2034	0.00	0.00	\$0.00
2035 - 2039	0.00	0.00	\$0.00
2040 - 2044	0.00	0.00	\$0.00
2045 - 2049	0.00	0.00	\$0.00
2050 - 2054	0.00	0.00	\$0.00
2055 - 2059	0.00	0.00	\$0.00
2060 - 2064	0.00	0.00	\$0.00
Remaining years	0.00	0.00	\$0.00
Total	\$0.00	\$0.00	\$0.00

AGENCY: 7-15-23 - Louisiana State Board of Embalmers and Funeral Directors

PREPARED BY: -PHONE NUMBER: -EMAIL ADDRESS: -SUBMITTAL DATE: --

P3 DISCLOSURES

For guidance on P3 reporting, see "GASB 87/94/96 Guidance" which is available in the AFR portal.

1a. Does your agency have any arrangements that meet the criteria for P3 reporting under GASB 94 that exceed the materiality threshold? [See OSRAP Memo 23-08 for guidance on applying the \$3,000,000 materiality threshold].

No

AGENCY: 7-15-23 - Louisiana State Board of Embalmers and Funeral Directors

PREPARED BY: -PHONE NUMBER: -EMAIL ADDRESS: -SUBMITTAL DATE: --

Disclose any unused lines of credit

LONG-TERM DEBT

	Beginning Balance	Prior Period Adjustments	Restated Beginning Balance	Additions	Deletions	Ending Balance	Due within one year
Bonds Payable:							
Bond Series:							
	0.00	0.00	0.00	0.00	0.00	0.00	0.00
Unamortized bond premiums and discounts	0.00	0.00	\$0.00	0.00	0.00	\$0.00	0.00
Total bonds payable	\$0.00	\$0.00	\$0.00	\$0.00	\$0.00	\$0.00	\$0.00
Bonds Payable - Direct Placements:							
Bond Series:							
	0.00	0.00	0.00	0.00	0.00	0.00	0.00
Unamortized bond premiums and discounts	0.00	0.00	\$0.00	0.00	0.00	\$0.00	0.00
Total bonds payable - direct placements	\$0.00	\$0.00	\$0.00	\$0.00	\$0.00	\$0.00	\$0.00
Total bonds payable including direct placements	\$0.00	\$0.00	\$0.00	\$0.00	\$0.00	\$0.00	\$0.00
Other Liabilities:							
Compensated absences payable	20,857.00	0.00	\$20,857.00	14,770.00	(13,343.00)	\$22,284.00	0.00
Lease liability	21,387.00	0.00	\$20,837.00	161,304.00	(29,390.00)	\$153,301.00	32,261.00
SBITA liability	0.00	0.00	\$0.00	0.00	0.00	\$0.00	0.00
P3 liability	0.00	0.00	\$0.00	0.00	0.00	\$0.00	0.00
Notes payable	0.00	0.00	\$0.00	0.00	0.00	\$0.00	0.00
Notes payable - direct borrowings	0.00	0.00	\$0.00	0.00	0.00	\$0.00	0.00
Contracts payable	0.00	0.00	\$0.00	0.00	0.00	\$0.00	0.00
Pollution remediation obligation	0.00	0.00	\$0.00	0.00	0.00	\$0.00	0.00
Claims and litigation	0.00	0.00	\$0.00	0.00	0.00	\$0.00	0.00
Federal disallowed costs	0.00	0.00	\$0.00	0.00	0.00	\$0.00	0.00
Other long-term liabilities	0.00	0.00	\$0.00	0.00	0.00	\$0.00	0.00
Total other liabilities	\$42,244.00	\$0.00	\$42,244.00	\$176,074.00	\$(42,733.00)	\$175,585.00	

0.00

AGENCY: 7-15-23 - Louisiana State Board of Embalmers and Funeral Directors

PREPARED BY: --PHONE NUMBER: --EMAIL ADDRESS: --SUBMITTAL DATE: --

GASB 88: Certain Disclosures Related to Debt

List any assets pledged as collateral for debt:

For each applicable bond or note, list the bond issue or identify the note (notes payable) and list the terms specified in debt agreements related to (a, b, and c below):

- a. Significant events of default with finance related consequences:b. Significant termination events with finance related consequences:
- c. Significant subjective acceleration clauses:

AGENCY: 7-15-23 - Louisiana State Board of Embalmers and Funeral Directors

PREPARED BY: -PHONE NUMBER: -EMAIL ADDRESS: -SUBMITTAL DATE: --

SCHEDULE OF BONDS PAYABLE AMORTIZATION

	JOHES CEE OF SC	TOS TATABLE I	Direct Placeme	nts	Total	
Fiscal Year Ending:	Principal	Interest ——	Principal	Interest	Principal	Interest
2025	0.00	0.00	0.00	0.00	\$0.00	\$0.00
2026	0.00	0.00	0.00	0.00	\$0.00	\$0.00
2027	0.00	0.00	0.00	0.00	\$0.00	\$0.00
2028	0.00	0.00	0.00	0.00	\$0.00	\$0.00
2029	0.00	0.00	0.00	0.00	\$0.00	\$0.00
2030	0.00	0.00	0.00	0.00	\$0.00	\$0.00
2031	0.00	0.00	0.00	0.00	\$0.00	\$0.00
2032	0.00	0.00	0.00	0.00	\$0.00	\$0.00
2033	0.00	0.00	0.00	0.00	\$0.00	\$0.00
2034	0.00	0.00	0.00	0.00	\$0.00	\$0.00
2035	0.00	0.00	0.00	0.00	\$0.00	\$0.00
2036	0.00	0.00	0.00	0.00	\$0.00	\$0.00
2037	0.00	0.00	0.00	0.00	\$0.00	\$0.00
2038	0.00	0.00	0.00	0.00	\$0.00	\$0.00
2039	0.00	0.00	0.00	0.00	\$0.00	\$0.00
2040	0.00	0.00	0.00	0.00	\$0.00	\$0.00
2041	0.00	0.00	0.00	0.00	\$0.00	\$0.00
2042	0.00	0.00	0.00	0.00	\$0.00	\$0.00
2043	0.00	0.00	0.00	0.00	\$0.00	\$0.00
2044	0.00	0.00	0.00	0.00	\$0.00	\$0.00
2045	0.00	0.00	0.00	0.00	\$0.00	\$0.00
2046	0.00	0.00	0.00	0.00	\$0.00	\$0.00
2047	0.00	0.00	0.00	0.00	\$0.00	\$0.00
2048	0.00	0.00	0.00	0.00	\$0.00	\$0.00
2049	0.00	0.00	0.00	0.00	\$0.00	\$0.00
2050	0.00	0.00	0.00	0.00	\$0.00	\$0.00
2051	0.00	0.00	0.00	0.00	\$0.00	\$0.00
2052	0.00	0.00	0.00	0.00	\$0.00	\$0.00
2053	0.00	0.00	0.00	0.00	\$0.00	\$0.00
2054	0.00	0.00	0.00	0.00	\$0.00	\$0.00
2055	0.00	0.00	0.00	0.00	\$0.00	\$0.00
2056	0.00	0.00	0.00	0.00	\$0.00	\$0.00
2057	0.00	0.00	0.00	0.00	\$0.00	\$0.00
2058	0.00	0.00	0.00	0.00	\$0.00	\$0.00
2059	0.00	0.00	0.00	0.00	\$0.00	\$0.00
Premiums and Discounts	\$0.00		\$0.00		\$0.00	
Total	\$0.00	\$0.00	\$0.00	\$0.00	\$0.00	\$0.00

AGENCY: 7-15-23 - Louisiana State Board of Embalmers and Funeral Directors

PREPARED BY: -PHONE NUMBER: -EMAIL ADDRESS: -SUBMITTAL DATE: --

SCHEDULE OF NOTES PAYABLE AMORTIZATION

			Direct Borrowi	ng	Total	
Fiscal Year Ending:	Principal	Interest	Principal	Interest	Principal	Interest
2025	0.00	0.00	0.00	0.00	\$0.00	\$0.00
2026	0.00	0.00	0.00	0.00	\$0.00	\$0.00
2027	0.00	0.00	0.00	0.00	\$0.00	\$0.00
2028	0.00	0.00	0.00	0.00	\$0.00	\$0.00
2029	0.00	0.00	0.00	0.00	\$0.00	\$0.00
2030	0.00	0.00	0.00	0.00	\$0.00	\$0.00
2031	0.00	0.00	0.00	0.00	\$0.00	\$0.00
2032	0.00	0.00	0.00	0.00	\$0.00	\$0.00
2033	0.00	0.00	0.00	0.00	\$0.00	\$0.00
2034	0.00	0.00	0.00	0.00	\$0.00	\$0.00
2035	0.00	0.00	0.00	0.00	\$0.00	\$0.00
2036	0.00	0.00	0.00	0.00	\$0.00	\$0.00
2037	0.00	0.00	0.00	0.00	\$0.00	\$0.00
2038	0.00	0.00	0.00	0.00	\$0.00	\$0.00
2039	0.00	0.00	0.00	0.00	\$0.00	\$0.00
2040	0.00	0.00	0.00	0.00	\$0.00	\$0.00
2041	0.00	0.00	0.00	0.00	\$0.00	\$0.00
2042	0.00	0.00	0.00	0.00	\$0.00	\$0.00
2043	0.00	0.00	0.00	0.00	\$0.00	\$0.00
2044	0.00	0.00	0.00	0.00	\$0.00	\$0.00
2045	0.00	0.00	0.00	0.00	\$0.00	\$0.00
2046	0.00	0.00	0.00	0.00	\$0.00	\$0.00
2047	0.00	0.00	0.00	0.00	\$0.00	\$0.00
2048	0.00	0.00	0.00	0.00	\$0.00	\$0.00
2049	0.00	0.00	0.00	0.00	\$0.00	\$0.00
2050	0.00	0.00	0.00	0.00	\$0.00	\$0.00
2051	0.00	0.00	0.00	0.00	\$0.00	\$0.00
2052	0.00	0.00	0.00	0.00	\$0.00	\$0.00
2053	0.00	0.00	0.00	0.00	\$0.00	\$0.00
2054	0.00	0.00	0.00	0.00	\$0.00	\$0.00
2055	0.00	0.00	0.00	0.00	\$0.00	\$0.00
2056	0.00	0.00	0.00	0.00	\$0.00	\$0.00
2057	0.00	0.00	0.00	0.00	\$0.00	\$0.00
2058	0.00	0.00	0.00	0.00	\$0.00	\$0.00
2059	0.00	0.00	0.00	0.00	\$0.00	\$0.00
Total	60 00	ga aa	60 00	60 00	60 00	ወ ስ ስል
Total	\$0.00	\$0.00	\$0.00	\$0.00	\$0.00	\$0.00

AGENCY: 7-15-23 - Louisiana State Board of Embalmers and Funeral Directors

PREPARED BY: -PHONE NUMBER: -EMAIL ADDRESS: -SUBMITTAL DATE: --

CONTINGENCIES AND COMMITMENTS

Amount

Description of Litigation Date of Action

AGENCY: 7-15-23 - Louisiana State Board of Embalmers and Funeral Directors

PREPARED BY: -PHONE NUMBER: -EMAIL ADDRESS: -SUBMITTAL DATE: --

CHANGE IN ACCOUNTING ESTIMATE

Describe the nature of the change in accounting estimate and identify the account lines affected by the change.

If there is a change in measurement methodology, identify the reason for the change and why the new methodology is preferable (unless due to a GASB pronouncement).

AGENCY: 7-15-23 - Louisiana State Board of Embalmers and Funeral Directors

PREPARED BY: -PHONE NUMBER: -EMAIL ADDRESS: -SUBMITTAL DATE: --

FUND BALANCE/NET POSITION RESTATEMENT

ERROR CORRECTIONS

For each beginning net position restatement resulting from a correction of an error, select the SNP account and the SRECNP account affected by the error. Only material errors should be restated. Immaterial errors should be corrected through current period revenue or expenses, as applicable. In the description field, explain the nature of the error, and its correction, including periods affected by the error.

		Beginning Net Position
Account Name/Description		Restatement Amount
	Total Restatement - Error Corrections	\$0.00

CHANGES IN ACCOUNTING PRINCIPLE

For each beginning net position restatement resulting from the application of a new accounting principle, select the SNP account and the SRECNP account that are affected by the change in accounting principle. In the description field explain the nature of the change in accounting principle and the reason for the change. If the change is due to the implementation of a new GASB pronouncement, identify the pronouncement that was implemented.

		Beginning Net Position Restatement
Account Name/Description		Amount
	Total Restatement - Changes in Accounting Principle	\$0.00

CHANGES IN REPORTING ENTITY

Describe the nature and reason for the change to or within the finanical reporting entity and list the effect (amount) on beginning net position.

Description		Effect on Beginning Net Position
		0.00
	Total Restatement - Changes in Reporting Entity	\$0.00

CHANGES THAT HAVE NO EFFECT ON BEGINNING NET POSITION

For accounting changes that do not have an effect on beginning net position but result in reclassification in the financial statements, provide an explanation on the nature or reason for the change and the restated amount for each affected financial statement line.

Example: In the prior financial statements, there was a misclassification from an accounting error that resulted in an overstatement of accounts receivable and an understatement of cash of \$2 million.

Description:

AGENCY: 7-15-23 - Louisiana State Board of Embalmers and Funeral Directors

PREPARED BY: -PHONE NUMBER: -EMAIL ADDRESS: -SUBMITTAL DATE: --

SUBMISSION

Before submitting, ensure that all data (statements, notes, schedules) have been entered for the agency.

Once submitted no changes can be made to any of the agency data for the specified year.

By clicking 'Submit' below you certify that the financial statements herewith given present fairly the financial position and the results of operations for the year ended in accordance with policies and practices established by the Division of Administration or in accordance with Generally Accepted Accounting Principles as prescribed by the Governmental Accounting Standards Board.

Reminder: You must send Louisiana Legislative Auditors an electronic copy of the AFR report in a pdf, tiff, or some other electronic format to the following e-mail address: <u>LLAFileroom@lla.la.gov.</u>